

124 Floyd Avenue, Modesto, CA 95350 (209) 526-2040 www.adrians.edu

## SCHOOL PERFORMANCE FACT SHEET CALENDAR YEARS 2022 & 2023

Cosmetology - 1500 hours

### **On-Time Completion Rates (Graduation Rates)**

Includes data for the two calendar years prior to reporting

Calendar Year	Number of Students Who Began the Program	Students Available for Graduation	Number of On- Time Graduates	On-Time Completion Rate
2022	0	0	0	0%
2023	25	25	1	.04%

Student's Initials: \_\_\_\_\_ Date: \_\_\_\_

Initial only after you have had sufficient time to read and understand the information.

#### Students Completing Within 150% of the Published Program Length

Calendar Year	Number of Students Who Began the Program	Students Available for Graduation	150% Graduates	150% Completion Rate
2022	0	0	0	0%
2023	25	25	13	52%

Student's Initials: \_\_\_\_\_ Date: \_\_\_\_

Initial only after you have had sufficient time to read and understand the information.

## Job Placement Rates (Includes data for the two calendar years prior to reporting)

Calendar Year	Number of Students Who Began Program	Number of Graduates	Graduates Available for Employment	Graduates Employed in the Field	Placement Rate % Employed in the Field
2022	0	0	0	0	0%
2023	25	13	13	9	69%

You may obtain from the institution a list of the employment positions determined to be in the field for which a student received education and training. Please visit your Career Advisor for this information.

#### Gainfully Employed Categories (includes data for the two calendar years prior to reporting)

Calendar Year	Graduate Employed in the Field 20-29 Hours Per Week	Graduates Employed in the Field at Least 30 Hours Per Week	Total Graduates Employed in the Field
2022	0	0	0
2023	0	9	9

## Part-Time vs. Full-Time Employment



124 Floyd Avenue, Modesto, CA 95350 (209) 526-2040 www.adrians.edu

### Single Position vs. Concurrent Aggregated Position

Calendar Year	Graduate Employed in the Field in a Single Position	Graduates Employed in the Field in Concurrent Aggregated Positions	Total Graduates Employed in the Field
2022	0	0	0
2023	9	0	9

### Self-Employed/Freelance Positions

Calendar Year	Graduates Employed who are Self-Employed or Working Freelance	Total Graduates Employed in the Field
2022	0	0
2023	0	9

### Institutional Employment

Calendar Year	Graduates Employed in the Field who are Employed by the Institution, an Employer Owned by the Institution, or an Employer who Shares Ownership with the Institution	Total Graduates Employed in the Field
2022	0	0
2023	0	9

Student's Initials: \_\_\_\_\_ Date: \_\_\_\_

Initial only after you have had sufficient time to read and understand the information.

This program may result in freelance or self-employment.

- The work available to graduates of this program is usually for freelance or self-employment.
- This type of work may not be consistent.
- The period of employment can range from one day to weeks to several months.
- Hours worked in a day or week may be more or less than the traditional 8-hour work day or 40-hour work week.
- You can expect to spend unpaid time expanding your networks, advertising, promoting your services, or honing your skills.
- Once graduates begin to work freelance or are self-employed, they will be asked to provide documentation that they are employed as such so that they may be counted as placed for our job placement records.
- Students initialing this disclosure understand that either a majority or all of this school's graduates are employed in this manner and understand what comprises this work style.

Student's Initials:

Initial only after you have had sufficient time to read and understand the information.

Date:



### License Examination Passage Rates (includes data for the two calendar years prior to reporting)

Calendar Year	Number of Graduates in Calendar Year	Number of Graduates Taking Exam	Number Who Passed First Available Exam	Number Who Failed First Available Exam	Passage Rate
2022	0	0	0	0	0%
2023	13	11	11	0	100%

Licensure examination passage data is not available from the state agency administering the examination. We are unable to collect data from 0 graduates.

Student's Initials: \_\_\_\_\_ Date: \_\_\_\_\_ Initial only after you have had sufficient time to read and understand the information.

Salary and Wage Information (includes data for the two calendar years prior to reporting)

#### Annual Salary and wages reported for graduates employed in the field.

Calendar Year	Graduates Available for Employment	Graduates in Field	0- 5000	5001- 10000	10001- 15000	15001- 20000	20001- 25000	25001- 30000	30001- 35000
2022	0	0	0	0	0	0	0	0	0
2023	13	9	0	0	2	4	3	0	0

A list of sources used to substantiate salary disclosures is available from the school. Please visit your Career Advisor for this information.

Student's Initials: \_\_\_\_\_ Date: \_\_\_

Initial only after you have had sufficient time to read and understand the information.

## Cost of Educational Program

Total charges for the program for students completing on-time in 2022: \$19,766.56 Additional charges may be incurred in the program is not completed on-time.

Total charges for the program for students completing on-time in 2023: \$19,755.83 Additional charges may be incurred in the program is not completed on-time.

> Student's Initials: \_\_\_\_\_ Date: \_\_\_\_\_ Initial only after you have had sufficient time to read and understand the information.



# Federal Student Loan Debt

Current Year(s)	Most Recent Three Year Cohort Default Rate, As Reported by the United States Department of Education1	The Percentage of Enrolled Students in 2022 Receiving Federal Student Loans to Pay for this Program	The Average Amount of Federal Student Loan Debt of 2022 Graduates who Took Out Federal Student Loans at this Institution.	The Percentage of Graduates in 2022 who took out Federal Student Loans to pay for this program.
2022	0%	0%	\$7,815	0%
2023	0%	92%	\$5,311	85%

1 The percentage of students who defaulted on their federal student loans is called the Cohort Default Rate (CDR). It shows the percentage of this school's students who were more than 270 days (9 months) behind on their Federal Student Loans within three years of when the first payment was due. This is the most recent CDR reported by the U.S. Department of Education.

Student's Initials: \_\_\_\_\_ Date: \_\_\_\_\_ Initial only after you have had sufficient time to read and understand the information.

This fact sheet is filed with the Bureau for Private Postsecondary Education. Regardless of any information you may have relating to completion rates, placement rates, starting salaries, or license exam passage rates, this fact sheet contains the information as calculated pursuant to state law.

Any questions a student may have regarding this fact sheet that have not been satisfactorily answered by the institution may be directed to the Bureau for Private Postsecondary Education at 1747 N. Market Blvd Ste 225 Sacramento, CA 95834, www.bppe.ca.gov, toll-free telephone number (888) 370-7589, direct (916) 574-8900 or by fax (916) 263-1897.

Student Name – Print	1		
Student Signature		Date	
School Official		Date	
		2/	



124 Floyd Avenue, Modesto, CA 95350 (209) 526-2040 www.adrians.edu


# **Definitions**

- "Number of Students Who Began the Program" means the number of students who began a program who were scheduled to complete the program within 100% of the published program length within the reporting calendar year and excludes all students who cancelled during the cancellation period.
- "Students Available for Graduation" is the number of students who began the program minus the number of students who have died, been incarcerated, or been called to active military duty.
- "Number of On-time Graduates" is the number of students who completed the program within 100% of the published program length within the reporting calendar year.
- "On-time Completion Rate" is the number of on-time graduates divided by the number of students available for graduation.
- "150% Graduates" is the number of students who completed the program within 150% of the program length (includes on-time graduates).
- "150% Completion Rate" is the number of students who completed the program in the reported calendar year within 150% of the published program length, including on-time graduates, divided by the number of students available for graduation.
- "Graduates Available for Employment" means the number of graduates minus the number of graduates unavailable for employment.
- "Graduates Unavailable for Employment" means the graduate who, after graduation, dies, become
  incarcerated, are called to active military duty, are international students that leave the United States or do not
  have a visa allowing employment in the United States, or are continuing their education in an accredited or
  bureau-approved postsecondary institution.
- "Graduates Employed in the Field" means graduates who beginning within six months after a student
  completes the applicable educational program are gainfully employed, whose employment has been reported,
  and for whom the institution has documented verification of employment. For occupations for which the state
  requires passing an examination, the six months period begins after the announcement of the examination
  results for the first examination available after a student completes an applicable educational program.
- "Placement Rate Employed in the Field" is calculated by dividing the number of graduates gainfully employed in the field by the number of graduates available for employment.
- "Number of Graduates Taking Exam" is the number of graduates who took the first available exam in the reported calendar year.
- First Available Exam Date" is the date for the first available exam after a student completed a program.



124 Floyd Avenue, Modesto, CA 95350 (209) 526-2040 www.adrians.edu

- "Passage Rate" is calculated by dividing the number of graduates who passed the exam by the number of graduates who took the reported licensing exam.
- "Number Who Passed First Available Exam" is the number of graduates who took and passed the first available licensing exam after completing the program.
- "Salary" is as reported by graduate or graduate's employer.
- "No Salary Information Reported" is the number of graduates for whom, after making reasonable attempts, the school was not able to obtain salary information.





North Adrian's College of Beauty 124 Floyd Avenue, Modesto, CA 95350 (209) 526-2040 www.adrians.edu

# STUDENT'S RIGHT TO CANCEL

 You have the right to cancel your agreement for a program of instruction, without any penalty or obligations, through attendance at the first class session or the seventh calendar day after enrollment, whichever is later. After the end of the cancellation period, you also have the right to stop school at any time; and you have the right to receive a pro rata refund if you have completed 60 percent or less of the scheduled days in the current payment period in your program through the last day of attendance.

Cancellation of this agreement can occur up to:

Date

- 2. Cancellation may occur when the student provides a written notice of cancellation at the following address: North Adrian's Beauty College, 124 Floyd Ave., Modesto, CA 95350. This can be done by mail or by hand delivery.
- 3. The written notice of cancellation, if sent by mail, is effective when deposited in the mail properly addressed with proper postage.
- 4. The written notice of cancellation need not take any particular form and, however expressed, it is effective if it shows that the student no longer wishes to be bound by the Enrollment Agreement.
- 5. If the Enrollment Agreement is cancelled the school will refund the student any money he/she paid, less a registration or administration fee not to exceed \$150.00, and less any deduction for equipment not returned in good condition, within 45 days after the notice of cancellation is received.





124 Floyd Avenue, Modesto, CA 95350 (209) 526-2040 www.adrians.edu

### SCHOOL PERFORMANCE FACT SHEET CALENDAR YEARS 2022 & 2023

Barbering - 1500 hours

### **On-Time Completion Rates (Graduation Rates)**

Includes data for the two calendar years prior to reporting

Calendar Year	Number of Students Who Began the Program	Students Available for Graduation	Number of On- Time Graduates	On-Time Completion Rate
2022	6	6	0	0%
2023	6	6	1	17%

Student's Initials: \_\_\_\_\_ Date: \_\_\_\_

Initial only after you have had sufficient time to read and understand the information.

#### Students Completing Within 150% of the Published Program Length

Calendar Year	Number of Students Who Began the Program	Students Available for Graduation	150% Graduates	150% Completion Rate
2022	6	6	3	50%
2023	6	6	3	50%

Student's Initials: \_\_\_\_\_ Date: \_\_\_\_

Initial only after you have had sufficient time to read and understand the information.

## Job Placement Rates (Includes data for the two calendar years prior to reporting)

	Calendar Year	Number of Students Who Began Program	Number of Graduates	Graduates Available for Employment	Graduates Employed in the Field	Placement Rate % Employed in the Field
	2022	3	3	3	3	100%
Γ	2023	6	3	3	2	67%

You may obtain from the institution a list of the employment positions determined to be in the field for which a student received education and training. Please visit your Career Advisor for this information.

#### Gainfully Employed Categories (includes data for the two calendar years prior to reporting)

Calendar Year	Graduate Employed in the Field 20-29 Hours Per Week	Graduates Employed in the Field at Least 30 Hours Per Week	Total Graduates Employed in the Field
2022	0	3	3
2023	0	2	2

## Part-Time vs. Full-Time Employment



### Single Position vs. Concurrent Aggregated Position

Calendar Year	Graduate Employed in the Field in a Single Position	Graduates Employed in the Field in Concurrent Aggregated Positions	Total Graduates Employed in the Field
2022	1	0	3
2023	0	0	2

### Self-Employed/Freelance Positions

Calendar Year	Graduates Employed who are Self-Employed or Working Freelance	Total Graduates Employed in the Field
2022	2	3
2023	2	2

### Institutional Employment

Calendar Year	Graduates Employed in the Field who are Employed by the Institution, an Employer Owned by the Institution, or an Employer who Shares Ownership with the Institution	Total Graduates Employed in the Field
2022	0	3
2023	0	2

Student's Initials: \_\_\_\_\_ Date: \_\_\_\_\_

### Initial only after you have had sufficient time to read and understand the information.

This program may result in freelance or self-employment.

- The work available to graduates of this program is usually for freelance or self-employment.
- This type of work may not be consistent.
- The period of employment can range from one day to weeks to several months.
- Hours worked in a day or week may be more or less than the traditional 8-hour work day or 40-hour work week.
- You can expect to spend unpaid time expanding your networks, advertising, promoting your services, or honing your skills.
- Once graduates begin to work freelance or are self-employed, they will be asked to provide documentation that they are employed as such so that they may be counted as placed for our job placement records.
- Students initialing this disclosure understand that either a majority or all of this school's graduates are employed in this manner and understand what comprises this work style.

## Student's Initials: \_\_\_\_\_ Date: \_\_\_\_

Initial only after you have had sufficient time to read and understand the information.



## License Examination Passage Rates (includes data for the two calendar years prior to reporting)

Calendar Year	Number of Graduates in Calendar Year	Number of Graduates Taking Exam	Number Who Passed First Available Exam	Number Who Failed First Available Exam	Passage Rate
2022	3	3	3	0	100%
2023	3	1	1	0	100%

Licensure examination passage data is not available from the state agency administering the examination. We are unable to collect data from 0 graduates.

Student's Initials: \_\_\_\_\_ Date: \_\_\_\_\_ Initial only after you have had sufficient time to read and understand the information.

## Salary and Wage Information (includes data for the two calendar years prior to reporting)

### Annual Salary and wages reported for graduates employed in the field.

	Calendar Year	Graduates Available for Employment	Graduates in Field	0-5000	5001- 10000	10001- 15000	15001- 20000	20001- 25000	25001- 30000	Students Not Reporting Salary
	2022	3	3	0	0	0	0	0	3	0
ĺ	2023	3	2	0	0	0	2	0	0	0

A list of sources used to substantiate salary disclosures is available from the school. Please visit your Career Advisor for this information.

Student's Initials: \_\_\_\_\_ Date: \_\_

Initial only after you have had sufficient time to read and understand the information.

## Cost of Educational Program

Total charges for the program for students completing on-time in 2022: \$19,491.87 Additional charges may be incurred in the program is not completed on-time.

Total charges for the program for students completing on-time in 2023: \$19,794.45 Additional charges may be incurred in the program is not completed on-time.

> Student's Initials: \_\_\_\_\_ Date: \_\_\_\_\_ Initial only after you have had sufficient time to read and understand the information.



## Federal Student Loan Debt

Current Year(s)	Most Recent Three Year Cohort Default Rate, As Reported by the United States Department of Education1	The Percentage of Enrolled Students in 2022 Receiving Federal Student Loans to Pay for this Program	The Average Amount of Federal Student Loan Debt of 2022 Graduates who Took Out Federal Student Loans at this Institution.	The Percentage of Graduates in 2022 who took out Federal Student Loans to pay for this program.
2022	0%	100%	\$7,815	100%
2023	0%	100%	5\$311	100%

1 The percentage of students who defaulted on their federal student loans is called the Cohort Default Rate (CDR). It shows the percentage of this school's students who were more than 270 days (9 months) behind on their Federal Student Loans within three years of when the first payment was due. This is the most recent CDR reported by the U.S. Department of Education.

Student's Initials: \_\_\_\_\_ Date:

## Initial only after you have had sufficient time to read and understand the information.

This fact sheet is filed with the Bureau for Private Postsecondary Education. Regardless of any information you may have relating to completion rates, placement rates, starting salaries, or license exam passage rates, this fact sheet contains the information as calculated pursuant to state law.

Any questions a student may have regarding this fact sheet that have not been satisfactorily answered by the institution may be directed to the Bureau for Private Postsecondary Education at 1747 N. Market Blvd Ste 225 Sacramento, CA 95834, www.bppe.ca.gov, toll-free telephone number (888) 370-7589, direct (916) 574-8900 or by fax (916) 263-1897.

Student Name – Print			
Student Signature	15	Date	
School Official		Date	



124 Floyd Avenue, Modesto, CA 95350 (209) 526-2040 www.adrians.edu


# **Definitions**

- "Number of Students Who Began the Program" means the number of students who began a program who were scheduled to complete the program within 100% of the published program length within the reporting calendar year and excludes all students who cancelled during the cancellation period.
- "Students Available for Graduation" is the number of students who began the program minus the number of students who have died, been incarcerated, or been called to active military duty.
- "Number of On-time Graduates" is the number of students who completed the program within 100% of the published program length within the reporting calendar year.
- "On-time Completion Rate" is the number of on-time graduates divided by the number of students available for graduation.
- "150% Graduates" is the number of students who completed the program within 150% of the program length (includes on-time graduates).
- "150% Completion Rate" is the number of students who completed the program in the reported calendar year within 150% of the published program length, including on-time graduates, divided by the number of students available for graduation.
- "Graduates Available for Employment" means the number of graduates minus the number of graduates unavailable for employment.
- "Graduates Unavailable for Employment" means the graduate who, after graduation, dies, become
  incarcerated, are called to active military duty, are international students that leave the United States or do not
  have a visa allowing employment in the United States, or are continuing their education in an accredited or
  bureau-approved postsecondary institution.
- "Graduates Employed in the Field" means graduates who beginning within six months after a student
  completes the applicable educational program are gainfully employed, whose employment has been reported,
  and for whom the institution has documented verification of employment. For occupations for which the state
  requires passing an examination, the six months period begins after the announcement of the examination
  results for the first examination available after a student completes an applicable educational program.
- "Placement Rate Employed in the Field" is calculated by dividing the number of graduates gainfully employed in the field by the number of graduates available for employment.
- "Number of Graduates Taking Exam" is the number of graduates who took the first available exam in the reported calendar year.
- First Available Exam Date" is the date for the first available exam after a student completed a program.



124 Floyd Avenue, Modesto, CA 95350 (209) 526-2040 www.adrians.edu

- "Passage Rate" is calculated by dividing the number of graduates who passed the exam by the number of graduates who took the reported licensing exam.
- "Number Who Passed First Available Exam" is the number of graduates who took and passed the first available licensing exam after completing the program.
- "Salary" is as reported by graduate or graduate's employer.
- "No Salary Information Reported" is the number of graduates for whom, after making reasonable attempts, the school was not able to obtain salary information.





North Adrian's College of Beauty 124 Floyd Avenue, Modesto, CA 95350 (209) 526-2040 www.adrians.edu

# STUDENT'S RIGHT TO CANCEL

 You have the right to cancel your agreement for a program of instruction, without any penalty or obligations, through attendance at the first class session or the seventh calendar day after enrollment, whichever is later. After the end of the cancellation period, you also have the right to stop school at any time; and you have the right to receive a pro rata refund if you have completed 60 percent or less of the scheduled days in the current payment period in your program through the last day of attendance.

Cancellation of this agreement can occur up to:

Date

- 2. Cancellation may occur when the student provides a written notice of cancellation at the following address: North Adrian's Beauty College, 124 Floyd Ave., Modesto, CA 95350. This can be done by mail or by hand delivery.
- 3. The written notice of cancellation, if sent by mail, is effective when deposited in the mail properly addressed with proper postage.
- 4. The written notice of cancellation need not take any particular form and, however expressed, it is effective if it shows that the student no longer wishes to be bound by the Enrollment Agreement.
- 5. If the Enrollment Agreement is cancelled the school will refund the student any money he/she paid, less a registration or administration fee not to exceed \$150.00, and less any deduction for equipment not returned in good condition, within 45 days after the notice of cancellation is received.





124 Hoyd Avenue, Modesto, CA 95350 (209) 526-2040 www.adrians.edu

### SCHOOL PERFORMANCE FACT SHEET CALENDAR YEARS 2022 & 2023

Esthetics - 600 hours

### **On-Time Completion Rates (Graduation Rates)**

Includes data for the two calendar years prior to reporting

Calendar Year	Number of Students Who Began the Program	Students Available for Graduation	Number of On- Time Graduates	On-Time Completion Rate
2022	40	40	6	15%
2023	38	38	10	26%

Student's Initials: \_\_\_\_\_ Date: \_\_\_\_

Initial only after you have had sufficient time to read and understand the information.

### Students Completing Within 150% of the Published Program Length

Calendar Year	Number of Students Who Began the Program	Students Available for Graduation	150% Graduates	150% Completion Rate
2022	40	40	36	90%
2023	38	38	30	79%

Student's Initials: \_\_\_\_\_ Date: \_\_\_

Initial only after you have had sufficient time to read and understand the information.

## Job Placement Rates (Includes data for the two calendar years prior to reporting)

Calendar Year	Number of Students Who Began Program	Number of Graduates	Graduates Available for Employment	Graduates Employed in the Field	Placement Rate % Employed in the Field
2022	40	36	36	26	72%
2023	38	30	30	19	63%

You may obtain from the institution a list of the employment positions determined to be in the field for which a student received education and training. Please visit your Career Advisor for this information.

#### Gainfully Employed Categories (includes data for the two calendar years prior to reporting)

Calendar Year	Graduate Employed in the Field 20-29 Hours Per Week	Graduates Employed in the Field at Least 30 Hours Per Week	Total Graduates Employed in the Field
2022	9	17	26
2023	5	14	19

## Part-Time vs. Full-Time Employment



### Single Position vs. Concurrent Aggregated Position

Calendar Year	Graduate Employed in the Field in a Single Position	Graduates Employed in the Field in Concurrent Aggregated Positions	Total Graduates Employed in the Field	
2022	13	0	26	
2023	5	0	19	

### Self-Employed/Freelance Positions

Calendar Year	Graduates Employed who are Self-Employed or Working Freelance	Total Graduates Employed in the Field
2022	11	26
2023	14	19

### Institutional Employment

Calendar Year	Graduates Employed in the Field who are Employed by the Institution, an Employer Owned by the Institution, or an Employer who Shares Ownership with the Institution	Total Graduates Employed in the Field	
2022	2	26	
2023	0	19	

Student's Initials: \_\_\_\_\_ Date: \_\_\_\_\_

### Initial only after you have had sufficient time to read and understand the information.

This program may result in freelance or self-employment.

- The work available to graduates of this program is usually for freelance or self-employment.
- This type of work may not be consistent.
- The period of employment can range from one day to weeks to several months.
- Hours worked in a day or week may be more or less than the traditional 8-hour work day or 40-hour work week.
- You can expect to spend unpaid time expanding your networks, advertising, promoting your services, or honing your skills.
- Once graduates begin to work freelance or are self-employed, they will be asked to provide documentation that they are employed as such so that they may be counted as placed for our job placement records.
- Students initialing this disclosure understand that either a majority or all of this school's graduates are employed in this manner and understand what comprises this work style.

## Student's Initials: \_\_\_\_\_ Date: \_\_\_\_

Initial only after you have had sufficient time to read and understand the information.



## License Examination Passage Rates (includes data for the two calendar years prior to reporting)

Calendar Year	Number of Graduates in Calendar Year	Number of Graduates Taking Exam	Number Who Passed First Available Exam	Number Who Failed First Available Exam	Passage Rate
2022	36	29	25	4	86%
2023	30	21	20	1	95%

Licensure examination passage data is not available from the state agency administering the examination. We are unable to collect data from 0 graduates.

Student's Initials: \_\_\_\_\_ Date: \_\_\_\_\_ Initial only after you have had sufficient time to read and understand the information.

### Salary and Wage Information (includes data for the two calendar years prior to reporting)

Annual Salary and wages reported for graduates employed in the field.

Calend Year	Available for	Graduates in Field	0- 5000	5001- 10000	10001- 15000	15001- 20000	20001- 25000	25001- 30000	30001- 35000	35001- 40000
	Employment									
2022	36	26	3	2	4	4	3	3	3	4
2023	30	19	0	0	7	4	2	3	3	0

A list of sources used to substantiate salary disclosures is available from the school. Please visit your Career Advisor for this information.

Student's Initials: \_\_\_\_\_ Date: \_\_\_\_\_ Initial only after you have had sufficient time to read and understand the information.

# Cost of Educational Program

Total charges for the program for students completing on-time in 2022: \$10,203.87 Additional charges may be incurred in the program is not completed on-time.

Total charges for the program for students completing on-time in 2023: \$10,338.50 Additional charges may be incurred in the program is not completed on-time.

> Student's Initials: \_\_\_\_\_ Date: \_\_\_\_\_ Initial only after you have had sufficient time to read and understand the information.



Current Year(s)	Most Recent Three Year Cohort Default Rate, As Reported by the United States Department of Education1	The Percentage of Enrolled Students in 2022 Receiving Federal Student Loans to Pay for this Program	The Average Amount of Federal Student Loan Debt of 2022 Graduates who Took Out Federal Student Loans at this Institution.	The Percentage of Graduates in 2022 who took out Federal Student Loans to pay for this program.
2022	0%	75%	\$7,815	83%
2023	0%	82%	\$5,311	80%

## Federal Student Loan Debt

1 The percentage of students who defaulted on their federal student loans is called the Cohort Default Rate (CDR). It shows the percentage of this school's students who were more than 270 days (9 months) behind on their Federal Student Loans within three years of when the first payment was due. This is the most recent CDR reported by the U.S. Department of Education.

### Student's Initials: \_\_\_\_\_ Date: \_\_\_\_\_ Initial only after you have had sufficient time to read and understand the information.

This fact sheet is filed with the Bureau for Private Postsecondary Education. Regardless of any information you may have relating to completion rates, placement rates, starting salaries, or license exam passage rates, this fact sheet contains the information as calculated pursuant to state law.

Any questions a student may have regarding this fact sheet that have not been satisfactorily answered by the institution may be directed to the Bureau for Private Postsecondary Education at 1747 N. Market Blvd Ste 225 Sacramento, CA 95834, www.bppe.ca.gov, toll-free telephone number (888) 370-7589, direct (916) 574-8900 or by fax (916) 263-1897.

Student Name – Print			
Student Signature		Date	
School Official	1	Date	
		) J	



124 Floyd Avenue, Modesto, CA 95350 (209) 526-2040 www.adrians.edu


# **Definitions**

- "Number of Students Who Began the Program" means the number of students who began a program who were scheduled to complete the program within 100% of the published program length within the reporting calendar year and excludes all students who cancelled during the cancellation period.
- "Students Available for Graduation" is the number of students who began the program minus the number of students who have died, been incarcerated, or been called to active military duty.
- "Number of On-time Graduates" is the number of students who completed the program within 100% of the published program length within the reporting calendar year.
- "On-time Completion Rate" is the number of on-time graduates divided by the number of students available for graduation.
- "150% Graduates" is the number of students who completed the program within 150% of the program length (includes on-time graduates).
- "150% Completion Rate" is the number of students who completed the program in the reported calendar year within 150% of the published program length, including on-time graduates, divided by the number of students available for graduation.
- "Graduates Available for Employment" means the number of graduates minus the number of graduates unavailable for employment.
- "Graduates Unavailable for Employment" means the graduate who, after graduation, dies, become
  incarcerated, are called to active military duty, are international students that leave the United States or do not
  have a visa allowing employment in the United States, or are continuing their education in an accredited or
  bureau-approved postsecondary institution.
- "Graduates Employed in the Field" means graduates who beginning within six months after a student
  completes the applicable educational program are gainfully employed, whose employment has been reported,
  and for whom the institution has documented verification of employment. For occupations for which the state
  requires passing an examination, the six months period begins after the announcement of the examination
  results for the first examination available after a student completes an applicable educational program.
- "Placement Rate Employed in the Field" is calculated by dividing the number of graduates gainfully employed in the field by the number of graduates available for employment.
- "Number of Graduates Taking Exam" is the number of graduates who took the first available exam in the reported calendar year.
- First Available Exam Date" is the date for the first available exam after a student completed a program.



124 Floyd Avenue, Modesto, CA 95350 (209) 526-2040 www.adrians.edu

- "Passage Rate" is calculated by dividing the number of graduates who passed the exam by the number of graduates who took the reported licensing exam.
- "Number Who Passed First Available Exam" is the number of graduates who took and passed the first available licensing exam after completing the program.
- "Salary" is as reported by graduate or graduate's employer.
- "No Salary Information Reported" is the number of graduates for whom, after making reasonable attempts, the school was not able to obtain salary information.





North Adrian's College of Beauty 124 Floyd Avenue, Modesto, CA 95350 (209) 526-2040 www.adrians.edu

# STUDENT'S RIGHT TO CANCEL

 You have the right to cancel your agreement for a program of instruction, without any penalty or obligations, through attendance at the first class session or the seventh calendar day after enrollment, whichever is later. After the end of the cancellation period, you also have the right to stop school at any time; and you have the right to receive a pro rata refund if you have completed 60 percent or less of the scheduled days in the current payment period in your program through the last day of attendance.

Cancellation of this agreement can occur up to:

Date

- 2. Cancellation may occur when the student provides a written notice of cancellation at the following address: North Adrian's Beauty College, 124 Floyd Ave., Modesto, CA 95350. This can be done by mail or by hand delivery.
- 3. The written notice of cancellation, if sent by mail, is effective when deposited in the mail properly addressed with proper postage.
- 4. The written notice of cancellation need not take any particular form and, however expressed, it is effective if it shows that the student no longer wishes to be bound by the Enrollment Agreement.
- 5. If the Enrollment Agreement is cancelled the school will refund the student any money he/she paid, less a registration or administration fee not to exceed \$150.00, and less any deduction for equipment not returned in good condition, within 45 days after the notice of cancellation is received.





124 Floyd Avenue, Modesto, CA 95350 (209) 526-2040 www.adrians.edu

### SCHOOL PERFORMANCE FACT SHEET CALENDAR YEARS 2022 & 2023

Manicuring – 400 hours

### **On-Time Completion Rates (Graduation Rates)**

Includes data for the two calendar years prior to reporting

Calendar Year	Number of Students Who Began the Program	Students Available for Graduation	Number of On- Time Graduates	On-Time Completion Rate
2022	24	24	11	45%
2023	18	18	4	22%

Student's Initials: \_\_\_\_\_ Date: \_

Initial only after you have had sufficient time to read and understand the information.

### Students Completing Within 150% of the Published Program Length

Calendar Year	Number of Students Who Began the Program	Students Available for Graduation	150% Graduates	150% Completion Rate
2022	24	24	24	100%
2023	18	18	16	89%

Student's Initials: \_\_\_\_\_ Date: \_

Initial only after you have had sufficient time to read and understand the information.

## Job Placement Rates (Includes data for the two calendar years prior to reporting)

Calendar Year	Number of Students Who Began Program	Number of Graduates	Graduates Available for Employment	Graduates Employed in the Field	Placement Rate % Employed in the Field
2022	24	24	24	17	71%
2023	18	16	16	10	63%

You may obtain from the institution a list of the employment positions determined to be in the field for which a student received education and training. Please visit your Career Advisor for this information.

#### Gainfully Employed Categories (includes data for the two calendar years prior to reporting)

Calendar Year	Graduate Employed in the Field 20-29 Hours Per Week	Graduates Employed in the Field at Least 30 Hours Per Week	Total Graduates Employed in the Field
2022	8	9	17
2023	5	5	10

## Part-Time vs. Full-Time Employment



### Single Position vs. Concurrent Aggregated Position

Calendar Year	Graduate Employed in the Field in a Single Position	Graduates Employed in the Field in Concurrent Aggregated Positions	Total Graduates Employed in the Field
2022	1	0	17
2023	9	0	10

### Self-Employed/Freelance Positions

Calendar Year	Graduates Employed who are Self-Employed or Working Freelance	Total Graduates Employed in the Field
2022	15	17
2023	1	10

### Institutional Employment

Calendar Year	Graduates Employed in the Field who are Employed by the Institution, an Employer Owned by the Institution, or an Employer who Shares Ownership with the Institution	Total Graduates Employed in the Field
2022	1	17
2023	0	10

Student's Initials: \_\_\_\_\_ Date: \_

Initial only after you have had sufficient time to read and understand the information.

This program may result in freelance or self-employment.

- The work available to graduates of this program is usually for freelance or self-employment.
- This type of work may not be consistent.
- The period of employment can range from one day to weeks to several months.
- Hours worked in a day or week may be more or less than the traditional 8-hour work day or 40-hour work week.
- You can expect to spend unpaid time expanding your networks, advertising, promoting your services, or honing your skills.
- Once graduates begin to work freelance or are self-employed, they will be asked to provide documentation that they are employed as such so that they may be counted as placed for our job placement records.
- Students initialing this disclosure understand that either a majority or all of this school's graduates are employed in this manner and understand what comprises this work style.

Student's Initials: \_\_\_\_\_ Date: \_

Initial only after you have had sufficient time to read and understand the information.



## License Examination Passage Rates (includes data for the two calendar years prior to reporting)

Calendar Year	Number of Graduates in Calendar Year	Number of Graduates Taking Exam	Number Who Passed First Available Exam	Number Who Failed First Available Exam	Passage Rate
2022	24	18	13	5	72%
2023	16	11	10	1	91%

Licensure examination passage data is not available from the state agency administering the examination. We are unable to collect data from 0 graduates.

Student's Initials: \_\_\_\_\_ Date: \_\_\_\_\_ Initial only after you have had sufficient time to read and understand the information.

## Salary and Wage Information (includes data for the two calendar years prior to reporting)

#### Annual Salary and wages reported for graduates employed in the field.

Calendar Year	Graduates Available for Employment	Graduates in Field	0-5000	5001- 10000	10001- 15000	15001- 20000	20001- 25000	25001- 30000	Students Not Reporting Salary
2022	24	17	0	0	8	1	3	5	0
2023	16	10	0	0	4	6	0	0	0

A list of sources used to substantiate salary disclosures is available from the school. Please visit your Career Advisor for this information.

Student's Initials: \_\_\_\_\_ Date: \_\_\_\_

Initial only after you have had sufficient time to read and understand the information.

# Cost of Educational Program

Total charges for the program for students completing on-time in 2022: \$5,911.15 Additional charges may be incurred in the program is not completed on-time.

Total charges for the program for students completing on-time in 2023: \$5,902.24 Additional charges may be incurred in the program is not completed on-time.

Student's Initials: \_\_\_\_\_ Date: \_\_\_\_\_ Initial only after you have had sufficient time to read and understand the information.



## Federal Student Loan Debt

Current Year(s)	Most Recent Three Year Cohort Default Rate, As Reported by the United States Department of Education1	The Percentage of Enrolled Students in 2022 Receiving Federal Student Loans to Pay for this Program	The Average Amount of Federal Student Loan Debt of 2022 Graduates who Took Out Federal Student Loans at this Institution.	The Percentage of Graduates in 2022 who took out Federal Student Loans to pay for this program.
2022	0%	0%	\$7,815	0%
2023	0%	0%	\$5,311	0%

1 The percentage of students who defaulted on their federal student loans is called the Cohort Default Rate (CDR). It shows the percentage of this school's students who were more than 270 days (9 months) behind on their Federal Student Loans within three years of when the first payment was due. This is the most recent CDR reported by the U.S. Department of Education.

Student's Initials: \_\_\_\_\_ Date: \_\_\_\_\_ Initial only after you have had sufficient time to read and understand the information.

This fact sheet is filed with the Bureau for Private Postsecondary Education. Regardless of any information you may have relating to completion rates, placement rates, starting salaries, or license exam passage rates, this fact sheet contains the information as calculated pursuant to state law.

Any questions a student may have regarding this fact sheet that have not been satisfactorily answered by the institution may be directed to the Bureau for Private Postsecondary Education at 1747 N. Market Blvd Ste 225 Sacramento, CA 95834, www.bppe.ca.gov, toll-free telephone number (888) 370-7589, direct (916) 574-8900 or by fax (916) 263-1897.

Student Name – Print	1		
Student Signature		Date	
School Official		Date	



124 Floyd Avenue, Modesto, CA 95350 (209) 526-2040 www.adrians.edu


## **Definitions**

- "Number of Students Who Began the Program" means the number of students who began a program who were scheduled to complete the program within 100% of the published program length within the reporting calendar year and excludes all students who cancelled during the cancellation period.
- "Students Available for Graduation" is the number of students who began the program minus the number of students who have died, been incarcerated, or been called to active military duty.
- "Number of On-time Graduates" is the number of students who completed the program within 100% of the published program length within the reporting calendar year.
- "On-time Completion Rate" is the number of on-time graduates divided by the number of students available for graduation.
- "150% Graduates" is the number of students who completed the program within 150% of the program length (includes on-time graduates).
- "150% Completion Rate" is the number of students who completed the program in the reported calendar year within 150% of the published program length, including on-time graduates, divided by the number of students available for graduation.
- "Graduates Available for Employment" means the number of graduates minus the number of graduates unavailable for employment.
- "Graduates Unavailable for Employment" means the graduate who, after graduation, dies, become
  incarcerated, are called to active military duty, are international students that leave the United States or do not
  have a visa allowing employment in the United States, or are continuing their education in an accredited or
  bureau-approved postsecondary institution.
- "Graduates Employed in the Field" means graduates who beginning within six months after a student
  completes the applicable educational program are gainfully employed, whose employment has been reported,
  and for whom the institution has documented verification of employment. For occupations for which the state
  requires passing an examination, the six months period begins after the announcement of the examination
  results for the first examination available after a student completes an applicable educational program.
- "Placement Rate Employed in the Field" is calculated by dividing the number of graduates gainfully employed in the field by the number of graduates available for employment.
- "Number of Graduates Taking Exam" is the number of graduates who took the first available exam in the reported calendar year.
- First Available Exam Date" is the date for the first available exam after a student completed a program.



124 Floyd Avenue, Modesto, CA 95350 (209) 526-2040 www.adrians.edu

- "Passage Rate" is calculated by dividing the number of graduates who passed the exam by the number of graduates who took the reported licensing exam.
- "Number Who Passed First Available Exam" is the number of graduates who took and passed the first available licensing exam after completing the program.
- "Salary" is as reported by graduate or graduate's employer.
- "No Salary Information Reported" is the number of graduates for whom, after making reasonable attempts, the school was not able to obtain salary information.





North Adrian's College of Beauty 124 Floyd Avenue, Modesto, CA 95350 (209) 526-2040 www.adrians.edu

# STUDENT'S RIGHT TO CANCEL

 You have the right to cancel your agreement for a program of instruction, without any penalty or obligations, through attendance at the first class session or the seventh calendar day after enrollment, whichever is later. After the end of the cancellation period, you also have the right to stop school at any time; and you have the right to receive a pro rata refund if you have completed 60 percent or less of the scheduled days in the current payment period in your program through the last day of attendance.

Cancellation of this agreement can occur up to:

Date

- 2. Cancellation may occur when the student provides a written notice of cancellation at the following address: North Adrian's Beauty College, 124 Floyd Ave., Modesto, CA 95350. This can be done by mail or by hand delivery.
- 3. The written notice of cancellation, if sent by mail, is effective when deposited in the mail properly addressed with proper postage.
- 4. The written notice of cancellation need not take any particular form and, however expressed, it is effective if it shows that the student no longer wishes to be bound by the Enrollment Agreement.
- 5. If the Enrollment Agreement is cancelled the school will refund the student any money he/she paid, less a registration or administration fee not to exceed \$150.00, and less any deduction for equipment not returned in good condition, within 45 days after the notice of cancellation is received.





# SCHOOL PERFORMANCE FACT SHEET CALENDAR YEARS 2022 & 2023

Cosmetology – 1000 hours

This program is new. Therefore, the number of students who graduate, the number of students who are placed, or the starting salary you can earn after finishing the educational program are unknown at this time. Information regarding general salary and placement statistics may be available from government sources or from the institution, but is not equivalent to actual performance data. This program began on 07/01/2024. As of 12/01/2027, two full years of data for this program will be available.

## **On-Time Completion Rates (Graduation Rates)**

Includes data for the two calendar years prior to reporting

Calendar Year	Number of Students Who Began the Program	Students Available for Graduation	Number of On- Time Graduates	On-Time Completion Rate
2022	0	0	0	0%
2023	0	0	0	0%

Student's Initials: \_\_\_\_\_ Date: \_\_\_\_

Initial only after you have had sufficient time to read and understand the information.

# Job Placement Rates (Includes data for the two calendar years prior to reporting)

Calendar Year	Number of Students Who Began Program	Number of Graduates	Graduates Available for Employment	Graduates Employed in the Field	Placement Rate % Employed in the Field
2022	0	0	0	0	0%
2023	0	0	0	0	0%

You may obtain from the institution a list of the employment positions determined to be in the field for which a student received education and training. Please visit your Career Advisor for this information.

# Gainfully Employed Categories (includes data for the two calendar years prior to reporting)

## Part-Time vs. Full-Time Employment

Calendar Year	Graduate Employed in the Field 20-29 Hours Per Week	Graduates Employed in the Field at Least 30 Hours Per Week	Total Graduates Employed in the Field
2022	0	0	0
2023	0	0	0



124 Floyd Avenue, Modesto, CA 95350 (209) 526-2040 www.adrians.edu

## Single Position vs. Concurrent Aggregated Position

Calendar Year	Graduate Employed in the Field in a Single Position	Graduates Employed in the Field in Concurrent Aggregated Positions	Total Graduates Employed in the Field
2022	0	0	0
2023	0	0	0

# Self-Employed/Freelance Positions

Calendar Year	Graduates Employed who are Self-Employed or Working Freelance	Total Graduates Employed in the Field
2022	0	0
2023	0	0

## Institutional Employment

Calendar Year	Graduates Employed in the Field who are Employed by the Institution, an Employer Owned by the Institution, or an Employer who Shares Ownership with the Institution	Total Graduates Employed in the Field
2022	0	0
2023	0	0

Student's Initials: \_\_\_\_\_ Date: \_\_\_\_

Initial only after you have had sufficient time to read and understand the information.

This program may result in freelance or self-employment.

- The work available to graduates of this program is usually for freelance or self-employment.
- This type of work may not be consistent.
- The period of employment can range from one day to weeks to several months.
- Hours worked in a day or week may be more or less than the traditional 8-hour work day or 40-hour work week.
- You can expect to spend unpaid time expanding your networks, advertising, promoting your services, or honing your skills.
- Once graduates begin to work freelance or are self-employed, they will be asked to provide documentation that they are employed as such so that they may be counted as placed for our job placement records.
- Students initialing this disclosure understand that either a majority or all of this school's graduates are employed in this manner and understand what comprises this work style.

Student's Initials: \_\_\_\_\_ Date: \_

Initial only after you have had sufficient time to read and understand the information.



## License Examination Passage Rates (includes data for the two calendar years prior to reporting)

Calendar Year	Number of Graduates in Calendar Year	Number of Graduates Taking Exam	Number Who Passed First Available Exam	Number Who Failed First Available Exam	Passage Rate
2022	0	0	0	0	0%
2023	0	0	0	0	0%

Licensure examination passage data is not available from the state agency administering the examination. We are unable to collect data from 0 graduates.

Student's Initials: \_\_\_\_\_ Date: \_\_\_\_\_ Initial only after you have had sufficient time to read and understand the information.

## Salary and Wage Information (includes data for the two calendar years prior to reporting)

### Annual Salary and wages reported for graduates employed in the field.

Calendar Year	Graduates Available for Employment	Graduates in Field	0-5000	5001- 10000	10001- 15000	15001- 20000	20001- 25000	25001- 30000	Students Not Reporting Salary
2022	0	0	0	0	0	0	0	0	0
2023	0	0	0	0	0	0	0	0	0

A list of sources used to substantiate salary disclosures is available from the school. Please visit your Career Advisor for this information.

Student's Initials: \_\_\_\_\_ Date: \_\_

Initial only after you have had sufficient time to read and understand the information.

## Cost of Educational Program

Total charges for the program for students completing on-time in 2022: \$0.00. Additional charges may be incurred in the program is not completed on-time.

Total charges for the program for students completing on-time in 2023: \$0.00. Additional charges may be incurred in the program is not completed on-time.

Student's Initials: \_\_\_\_\_ Date: \_\_\_\_\_ Initial only after you have had sufficient time to read and understand the information.



## Federal Student Loan Debt

Current Year(s)	Most Recent Three Year Cohort Default Rate, As Reported by the United States Department of Education1	The Percentage of Enrolled Students in 2023 Receiving Federal Student Loans to Pay for this Program	The Average Amount of Federal Student Loan Debt of 2023 Graduates who Took Out Federal Student Loans at this Institution.	The Percentage of Graduates in 2023 who took out Federal Student Loans to pay for this program.
2022	0%	0%	\$7,815	0%
2023	0%	0%	\$5,311	0%

1 The percentage of students who defaulted on their federal student loans is called the Cohort Default Rate (CDR). It shows the percentage of this school's students who were more than 270 days (9 months) behind on their Federal Student Loans within three years of when the first payment was due. This is the most recent CDR reported by the U.S. Department of Education.

Student's Initials: \_\_\_\_\_ Date:

## Initial only after you have had sufficient time to read and understand the information.

This fact sheet is filed with the Bureau for Private Postsecondary Education. Regardless of any information you may have relating to completion rates, placement rates, starting salaries, or license exam passage rates, this fact sheet contains the information as calculated pursuant to state law.

Any questions a student may have regarding this fact sheet that have not been satisfactorily answered by the institution may be directed to the Bureau for Private Postsecondary Education at 1747 N. Market Blvd Ste 225 Sacramento, CA 95834, www.bppe.ca.gov, toll-free telephone number (888) 370-7589, direct (916) 574-8900 or by fax (916) 263-1897.

Student Name – Print		
Student Signature	Date	
School Official	Date	



This program is new. Therefore, the number of students who graduate, the number of students who are placed, or the starting salary you can earn after finishing the educational program are unknown at this time. Information regarding general salary and placement statistics may be available from government sources or from the institution, but is not equivalent to actual performance data. This program began on 07/01/2024. As of 12/01/2027, two full years of data for this program will be available.


# **Definitions**

- "Number of Students Who Began the Program" means the number of students who began a program who were scheduled to complete the program within 100% of the published program length within the reporting calendar year and excludes all students who cancelled during the cancellation period.
- "Students Available for Graduation" is the number of students who began the program minus the number of students who have died, been incarcerated, or been called to active military duty.
- "Number of On-time Graduates" is the number of students who completed the program within 100% of the published program length within the reporting calendar year.
- "On-time Completion Rate" is the number of on-time graduates divided by the number of students available for graduation.
- "150% Graduates" is the number of students who completed the program within 150% of the program length (includes on-time graduates).
- "150% Completion Rate" is the number of students who completed the program in the reported calendar year within 150% of the published program length, including on-time graduates, divided by the number of students available for graduation.
- "Graduates Available for Employment" means the number of graduates minus the number of graduates unavailable for employment.
- "Graduates Unavailable for Employment" means the graduate who, after graduation, dies, become
  incarcerated, are called to active military duty, are international students that leave the United States or do not
  have a visa allowing employment in the United States, or are continuing their education in an accredited or
  bureau-approved postsecondary institution.
- "Graduates Employed in the Field" means graduates who beginning within six months after a student
  completes the applicable educational program are gainfully employed, whose employment has been reported,
  and for whom the institution has documented verification of employment. For occupations for which the state
  requires passing an examination, the six months period begins after the announcement of the examination
  results for the first examination available after a student completes an applicable educational program.
- "Placement Rate Employed in the Field" is calculated by dividing the number of graduates gainfully employed in the field by the number of graduates available for employment.



124 Floyd Avenue, Modesto, CA 95350 (209) 526-2040 www.adrians.edu

- "Number of Graduates Taking Exam" is the number of graduates who took the first available exam in the reported calendar year.
- First Available Exam Date" is the date for the first available exam after a student completed a program.
- "Passage Rate" is calculated by dividing the number of graduates who passed the exam by the number of graduates who took the reported licensing exam.
- "Number Who Passed First Available Exam" is the number of graduates who took and passed the first available licensing exam after completing the program.
- "Salary" is as reported by graduate or graduate's employer.
- "No Salary Information Reported" is the number of graduates for whom, after making reasonable attempts, the school was not able to obtain salary information.





North Adrian's College of Beauty 124 Floyd Avenue, Modesto, CA 95350 (209) 526-2040 www.adrians.edu

# STUDENT'S RIGHT TO CANCEL

 You have the right to cancel your agreement for a program of instruction, without any penalty or obligations, through attendance at the first class session or the seventh calendar day after enrollment, whichever is later. After the end of the cancellation period, you also have the right to stop school at any time; and you have the right to receive a pro rata refund if you have completed 60 percent or less of the scheduled days in the current payment period in your program through the last day of attendance.

Cancellation of this agreement can occur up to:

Date

- 2. Cancellation may occur when the student provides a written notice of cancellation at the following address: North Adrian's Beauty College, 124 Floyd Ave., Modesto, CA 95350. This can be done by mail or by hand delivery.
- 3. The written notice of cancellation, if sent by mail, is effective when deposited in the mail properly addressed with proper postage.
- 4. The written notice of cancellation need not take any particular form and, however expressed, it is effective if it shows that the student no longer wishes to be bound by the Enrollment Agreement.
- 5. If the Enrollment Agreement is cancelled the school will refund the student any money he/she paid, less a registration or administration fee not to exceed \$150.00, and less any deduction for equipment not returned in good condition, within 45 days after the notice of cancellation is received.





# SCHOOL PERFORMANCE FACT SHEET CALENDAR YEARS 2022 & 2023

Barbering - 1000 hours

This program is new. Therefore, the number of students who graduate, the number of students who are placed, or the starting salary you can earn after finishing the educational program are unknown at this time. Information regarding general salary and placement statistics may be available from government sources or from the institution, but is not equivalent to actual performance data. This program began on 07/01/2024. As of 12/01/2027, two full years of data for this program will be available.

# **On-Time Completion Rates (Graduation Rates)**

Includes data for the two calendar years prior to reporting

Calendar Year	Number of Students Who Began the Program	Students Available for Graduation	Number of On- Time Graduates	On-Time Completion Rate
2022	0	0	0	0%
2023	0	0	0	0%

Student's Initials: \_\_\_\_\_ Date: \_

Initial only after you have had sufficient time to read and understand the information.

# Job Placement Rates (Includes data for the two calendar years prior to reporting)

Calendar Year	Number of Students Who Began Program	Number of Graduates	Graduates Available for Employment	Graduates Employed in the Field	Placement Rate % Employed in the Field
2022	0	0	0	0	0%
2023	0	0	0	0	0%

You may obtain from the institution a list of the employment positions determined to be in the field for which a student received education and training. Please visit your Career Advisor for this information.

# Gainfully Employed Categories (includes data for the two calendar years prior to reporting)

# Part-Time vs. Full-Time Employment

Calendar Year	Graduate Employed in the Field 20-29 Hours Per Week	Graduates Employed in the Field at Least 30 Hours Per Week	Total Graduates Employed in the Field
2022	0	0	0
2023	0	0	0



# North Adrian's College of Beauty

124 Floyd Avenue, Modesto, CA 95350 (209) 526-2040 www.adrians.edu

### Single Position vs. Concurrent Aggregated Position

Calendar Year	Graduate Employed in the Field in a Single Position	Graduates Employed in the Field in Concurrent Aggregated Positions	Total Graduates Employed in the Field
2022	0	0	0
2023	0	0	0

## Self-Employed/Freelance Positions

Calendar Year	Graduates Employed who are Self-Employed or Working Freelance	Total Graduates Employed in the Field
2022	0	0
2023	0	0

#### Institutional Employment

Calendar Year	Graduates Employed in the Field who are Employed by the Institution, an Employer Owned by the Institution, or an Employer who Shares Ownership with the Institution	Total Graduates Employed in the Field
2022	0	0
2023	0	0

Student's Initials: \_\_\_\_\_ Date: \_\_\_\_

Initial only after you have had sufficient time to read and understand the information.

This program may result in freelance or self-employment.

- The work available to graduates of this program is usually for freelance or self-employment.
- This type of work may not be consistent.
- The period of employment can range from one day to weeks to several months.
- Hours worked in a day or week may be more or less than the traditional 8-hour work day or 40-hour work week.
- You can expect to spend unpaid time expanding your networks, advertising, promoting your services, or honing your skills.
- Once graduates begin to work freelance or are self-employed, they will be asked to provide documentation that they are employed as such so that they may be counted as placed for our job placement records.
- Students initialing this disclosure understand that either a majority or all of this school's graduates are employed in this manner and understand what comprises this work style.

Student's Initials: \_\_\_\_\_ Date: \_

Initial only after you have had sufficient time to read and understand the information.



## License Examination Passage Rates (includes data for the two calendar years prior to reporting)

Calendar Year	Number of Graduates in Calendar Year	Number of Graduates Taking Exam	Number Who Passed First Available Exam	Number Who Failed First Available Exam	Passage Rate
2022	0	0	0	0	0%
2023	0	0	0	0	0%

Licensure examination passage data is not available from the state agency administering the examination. We are unable to collect data from 0 graduates.

Student's Initials: \_\_\_\_\_ Date: \_\_\_\_\_ Initial only after you have had sufficient time to read and understand the information.

#### Salary and Wage Information (includes data for the two calendar years prior to reporting)

#### Annual Salary and wages reported for graduates employed in the field.

Calendar Year	Graduates Available for Employment	Graduates in Field	0-5000	5001- 10000	10001- 15000	15001- 20000	20001- 25000	25001- 30000	Students Not Reporting Salary
2022	0	0	0	0	0	0	0	0	0
2023	0	0	0	0	0	0	0	0	0

A list of sources used to substantiate salary disclosures is available from the school. Please visit your Career Advisor for this information.

Student's Initials: \_\_\_\_\_ Date: \_\_

Initial only after you have had sufficient time to read and understand the information.

#### Cost of Educational Program

Total charges for the program for students completing on-time in 2022: \$0.00. Additional charges may be incurred in the program is not completed on-time.

Total charges for the program for students completing on-time in 2023: \$0.00. Additional charges may be incurred in the program is not completed on-time.

Student's Initials: \_\_\_\_\_ Date: \_\_\_\_\_ Initial only after you have had sufficient time to read and understand the information.



124 Floyd Avenue, Modesto, CA 95350 (209) 526-2040 www.adrians.edu

## Federal Student Loan Debt

Current Year(s)	Most Recent Three Year Cohort Default Rate, As Reported by the United States Department of Education1	The Percentage of Enrolled Students in 2023 Receiving Federal Student Loans to Pay for this Program	The Average Amount of Federal Student Loan Debt of 2023 Graduates who Took Out Federal Student Loans at this Institution.	The Percentage of Graduates in 2023 who took out Federal Student Loans to pay for this program.
2022	0%	0%	\$7,815	0%
2023	0%	0%	\$5,311	0%

1 The percentage of students who defaulted on their federal student loans is called the Cohort Default Rate (CDR). It shows the percentage of this school's students who were more than 270 days (9 months) behind on their Federal Student Loans within three years of when the first payment was due. This is the most recent CDR reported by the U.S. Department of Education.

Student's Initials: \_\_\_\_\_ Date:

#### Initial only after you have had sufficient time to read and understand the information.

This fact sheet is filed with the Bureau for Private Postsecondary Education. Regardless of any information you may have relating to completion rates, placement rates, starting salaries, or license exam passage rates, this fact sheet contains the information as calculated pursuant to state law.

Any questions a student may have regarding this fact sheet that have not been satisfactorily answered by the institution may be directed to the Bureau for Private Postsecondary Education at 1747 N. Market Blvd Ste 225 Sacramento, CA 95834, www.bppe.ca.gov, toll-free telephone number (888) 370-7589, direct (916) 574-8900 or by fax (916) 263-1897.

Student Name – Print		
Student Signature	Date	
School Official	Date	<u></u>



This program is new. Therefore, the number of students who graduate, the number of students who are placed, or the starting salary you can earn after finishing the educational program are unknown at this time. Information regarding general salary and placement statistics may be available from government sources or from the institution, but is not equivalent to actual performance data. This program began on 07/01/2024. As of 12/01/2027, two full years of data for this program will be available.

## **Definitions**


- "Number of Students Who Began the Program" means the number of students who began a program who were scheduled to complete the program within 100% of the published program length within the reporting calendar year and excludes all students who cancelled during the cancellation period.
- "Students Available for Graduation" is the number of students who began the program minus the number of students who have died, been incarcerated, or been called to active military duty.
- "Number of On-time Graduates" is the number of students who completed the program within 100% of the published program length within the reporting calendar year.
- "On-time Completion Rate" is the number of on-time graduates divided by the number of students available for graduation.
- "150% Graduates" is the number of students who completed the program within 150% of the program length (includes on-time graduates).
- "150% Completion Rate" is the number of students who completed the program in the reported calendar year within 150% of the published program length, including on-time graduates, divided by the number of students available for graduation.
- "Graduates Available for Employment" means the number of graduates minus the number of graduates unavailable for employment.
- "Graduates Unavailable for Employment" means the graduate who, after graduation, dies, become
  incarcerated, are called to active military duty, are international students that leave the United States or do not
  have a visa allowing employment in the United States, or are continuing their education in an accredited or
  bureau-approved postsecondary institution.
- "Graduates Employed in the Field" means graduates who beginning within six months after a student
  completes the applicable educational program are gainfully employed, whose employment has been reported,
  and for whom the institution has documented verification of employment. For occupations for which the state
  requires passing an examination, the six months period begins after the announcement of the examination
  results for the first examination available after a student completes an applicable educational program.
- "Placement Rate Employed in the Field" is calculated by dividing the number of graduates gainfully employed in the field by the number of graduates available for employment.

# North Adrian's College of Beauty



124 Floyd Avenue, Modesto, CA 95350 (209) 526-2040 www.adrians.edu

- "Number of Graduates Taking Exam" is the number of graduates who took the first available exam in the reported calendar year.
- First Available Exam Date" is the date for the first available exam after a student completed a program.
- "Passage Rate" is calculated by dividing the number of graduates who passed the exam by the number of graduates who took the reported licensing exam.
- "Number Who Passed First Available Exam" is the number of graduates who took and passed the first available licensing exam after completing the program.
- "Salary" is as reported by graduate or graduate's employer.
- "No Salary Information Reported" is the number of graduates for whom, after making reasonable attempts, the school was not able to obtain salary information.





North Adrian's College of Beauty 124 Floyd Avenue, Modesto, CA 95350 (209) 526-2040 www.adrians.edu

# STUDENT'S RIGHT TO CANCEL

 You have the right to cancel your agreement for a program of instruction, without any penalty or obligations, through attendance at the first class session or the seventh calendar day after enrollment, whichever is later. After the end of the cancellation period, you also have the right to stop school at any time; and you have the right to receive a pro rata refund if you have completed 60 percent or less of the scheduled days in the current payment period in your program through the last day of attendance.

Cancellation of this agreement can occur up to:

Date

- 2. Cancellation may occur when the student provides a written notice of cancellation at the following address: North Adrian's Beauty College, 124 Floyd Ave., Modesto, CA 95350. This can be done by mail or by hand delivery.
- 3. The written notice of cancellation, if sent by mail, is effective when deposited in the mail properly addressed with proper postage.
- 4. The written notice of cancellation need not take any particular form and, however expressed, it is effective if it shows that the student no longer wishes to be bound by the Enrollment Agreement.
- 5. If the Enrollment Agreement is cancelled the school will refund the student any money he/she paid, less a registration or administration fee not to exceed \$150.00, and less any deduction for equipment not returned in good condition, within 45 days after the notice of cancellation is received.





3000 W. Grantline Road Tracy, CA 95304 (209) 835-3550 www.adrians.edu

#### SCHOOL PERFORMANCE FACT SHEET CALENDAR YEARS 2022 & 2023

Cosmetology - 1500 hours

#### **On-Time Completion Rates (Graduation Rates)**

Includes data for the two calendar years prior to reporting

Calendar Year	Number of Students Who Began the Program	Students Available for Graduation	Number of On- Time Graduates	On-Time Completion Rate
2022	0	0	0	0%
2023	31	31	2	.06%

Student's Initials: \_\_\_\_\_ Date: \_\_\_

Initial only after you have had sufficient time to read and understand the information.

#### Students Completing Within 150% of the Published Program Length

Calendar Year	Number of Students Who Began the Program	Students Available for Graduation	150% Graduates	150% Completion Rate
2022	0	0	0	0%
2023	31	31	21	68%

Student's Initials: \_\_\_\_\_ Date: \_

Initial only after you have had sufficient time to read and understand the information.

#### Job Placement Rates (Includes data for the two calendar years prior to reporting)

Calendar Year	Number of Students Who Began Program	Number of Graduates	Graduates Available for Employment	Graduates Employed in the Field	Placement Rate % Employed in the Field
2022	0	0	0	0	0%
2023	31	21	21	16	76%

You may obtain from the institution a list of the employment positions determined to be in the field for which a student received education and training. Please visit your Career Advisor for this information.

#### Gainfully Employed Categories (includes data for the two calendar years prior to reporting)

Calendar Year	Graduate Employed in the Field 20-29 Hours Per Week	Graduates Employed in the Field at Least 30 Hours Per Week	Total Graduates Employed in the Field
2022	0	0	0
2023	8	8	16

#### Part-Time vs. Full-Time Employment



3000 W. Grantline Road Tracy, CA 95304 (209) 835-3550 www.adrians.edu

#### Single Position vs. Concurrent Aggregated Position

Calendar Year	Graduate Employed in the Field in a Single Position	Graduates Employed in the Field in Concurrent Aggregated Positions	Total Graduates Employed in the Field
2022	0	0	0
2023	8	0	16

### Self-Employed/Freelance Positions

Calendar Year	Graduates Employed who are Self-Employed or Working Freelance	Total Graduates Employed in the Field
2022	0	0
2023	8	16

#### Institutional Employment

Calendar Year	Graduates Employed in the Field who are Employed by the Institution, an Employer Owned by the Institution, or an Employer who Shares Ownership with the Instituti0n	Total Graduates Employed in the Field
2022	0	0
2023	0	16

Student's Initials: \_\_\_\_\_ Date: \_\_\_\_\_

#### Initial only after you have had sufficient time to read and understand the information.

This program may result in freelance or self-employment.

- The work available to graduates of this program is usually for freelance or self-employment.
- This type of work may not be consistent.
- The period of employment can range from one day to weeks to several months.
- Hours worked in a day or week may be more or less than the traditional 8-hour work day or 40-hour work week.
- You can expect to spend unpaid time expanding your networks, advertising, promoting your services, or honing your skills.
- Once graduates begin to work freelance or are self-employed, they will be asked to provide documentation that they are employed as such so that they may be counted as placed for our job placement records.
- Students initialing this disclosure understand that either a majority or all of this school's graduates are employed in this manner and understand what comprises this work style.

#### Student's Initials: \_\_\_\_\_ Date: \_\_\_

Initial only after you have had sufficient time to read and understand the information.



## License Examination Passage Rates (includes data for the two calendar years prior to reporting)

Calendar Year	Number of Graduates in Calendar Year	Number of Graduates Taking Exam	Number Who Passed First Available Exam	Number Who Failed First Available Exam	Passage Rate
2022	0	0	0	0	0%
2023	21	17	12	5	71%

Licensure examination passage data is not available from the state agency administering the examination. We are unable to collect data from 0 graduates.

Student's Initials: \_\_\_\_\_ Date: \_\_\_\_\_ Initial only after you have had sufficient time to read and understand the information.

#### Salary and Wage Information (includes data for the two calendar years prior to reporting)

#### Annual Salary and wages reported for graduates employed in the field.

Calendar Year	Graduates Available for Employment	Graduates in Field	0-5000	5001- 10000	10001- 15000	15001- 20000	20001- 25000	25001- 30000	Students Not Reporting Salary
2022	0	0	0	0	0	0	0	0	0
2023	21	16	0	4	2	4	1	5	0

A list of sources used to substantiate salary disclosures is available from the school. Please visit your Career Advisor for this information.

Student's Initials: \_\_\_\_\_ Date: \_\_\_

Initial only after you have had sufficient time to read and understand the information.

#### Cost of Educational Program

Total charges for the program for students completing on-time in 2022: \$19,755.83 Additional charges may be incurred in the program is not completed on-time.

Total charges for the program for students completing on-time in 2023: \$19,755.83 Additional charges may be incurred in the program is not completed on-time.

> Student's Initials: \_\_\_\_\_ Date: \_\_\_\_\_ Initial only after you have had sufficient time to read and understand the information.



## Federal Student Loan Debt

Current Year(s)	Most Recent Three Year Cohort Default Rate, As Reported by the United States Department of Education1	The Percentage of Enrolled Students in 2022 Receiving Federal Student Loans to Pay for this Program	The Average Amount of Federal Student Loan Debt of 2022 Graduates who Took Out Federal Student Loans at this Institution.	The Percentage of Graduates in 2022 who took out Federal Student Loans to pay for this program.
2022	0%	0%	\$7,815	0%
2023	0%	81%	\$6,252	71%

1 The percentage of students who defaulted on their federal student loans is called the Cohort Default Rate (CDR). It shows the percentage of this school's students who were more than 270 days (9 months) behind on their Federal Student Loans within three years of when the first payment was due. This is the most recent CDR reported by the U.S. Department of Education.

Student's Initials: \_\_\_\_\_ Date:

#### Initial only after you have had sufficient time to read and understand the information.

This fact sheet is filed with the Bureau for Private Postsecondary Education. Regardless of any information you may have relating to completion rates, placement rates, starting salaries, or license exam passage rates, this fact sheet contains the information as calculated pursuant to state law.

Any questions a student may have regarding this fact sheet that have not been satisfactorily answered by the institution may be directed to the Bureau for Private Postsecondary Education at 1747 N. Market Blvd Ste 225 Sacramento, CA 95834, www.bppe.ca.gov, toll-free telephone number (888) 370-7589, direct (916) 574-8900 or by fax (916) 263-1897.

Student Name – Print		
Student Signature	Date	
School Official	Date	



3000 W. Grantline Road Tracy, CA 95304 (209) 835-3550 www.adrians.edu

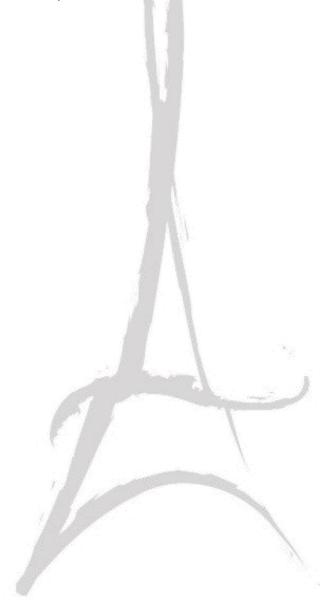
## **Definitions**

- "Number of Students Who Began the Program" means the number of students who began a program who were scheduled to complete the program within 100% of the published program length within the reporting calendar year and excludes all students who cancelled during the cancellation period.
- "Students Available for Graduation" is the number of students who began the program minus the number of students who have died, been incarcerated, or been called to active military duty.
- "Number of On-time Graduates" is the number of students who completed the program within 100% of the published program length within the reporting calendar year.
- "On-time Completion Rate" is the number of on-time graduates divided by the number of students available for graduation.
- "150% Graduates" is the number of students who completed the program within 150% of the program length (includes on-time graduates).
- "150% Completion Rate" is the number of students who completed the program in the reported calendar year within 150% of the published program length, including on-time graduates, divided by the number of students available for graduation.
- "Graduates Available for Employment" means the number of graduates minus the number of graduates unavailable for employment.
- "Graduates Unavailable for Employment" means the graduate who, after graduation, dies, become incarcerated, are called to active military duty, are international students that leave the United States or do not have a visa allowing employment in the United States, or are continuing their education in an accredited or bureau-approved postsecondary institution.
- "Graduates Employed in the Field" means graduates who beginning within six months after a student
  completes the applicable educational program are gainfully employed, whose employment has been reported,
  and for whom the institution has documented verification of employment. For occupations for which the state
  requires passing an examination, the six months period begins after the announcement of the examination
  results for the first examination available after a student completes an applicable educational program.
- "Placement Rate Employed in the Field" is calculated by dividing the number of graduates gainfully employed in the field by the number of graduates available for employment.
- "Number of Graduates Taking Exam" is the number of graduates who took the first available exam in the reported calendar year.
- First Available Exam Date" is the date for the first available exam after a student completed a program.



3000 W. Grantline Road Tracy, CA 95304 (209) 835-3550 www.adrians.edu

- "Passage Rate" is calculated by dividing the number of graduates who passed the exam by the number of graduates who took the reported licensing exam.
- "Number Who Passed First Available Exam" is the number of graduates who took and passed the first available licensing exam after completing the program.
- "Salary" is as reported by graduate or graduate's employer.
- "No Salary Information Reported" is the number of graduates for whom, after making reasonable attempts, the school was not able to obtain salary information.








# STUDENT'S RIGHT TO CANCEL

 You have the right to cancel your agreement for a program of instruction, without any penalty or obligations, through attendance at the first class session or the seventh calendar day after enrollment, whichever is later. After the end of the cancellation period, you also have the right to stop school at any time; and you have the right to receive a pro rata refund if you have completed 60 percent or less of the scheduled days in the current payment period in your program through the last day of attendance.

Cancellation of this agreement can occur up to:

Date

- 2. Cancellation may occur when the student provides a written notice of cancellation at the following address: North Adrian's Beauty College, 124 Floyd Ave., Modesto, CA 95350. This can be done by mail or by hand delivery.
- 3. The written notice of cancellation, if sent by mail, is effective when deposited in the mail properly addressed with proper postage.
- 4. The written notice of cancellation need not take any particular form and, however expressed, it is effective if it shows that the student no longer wishes to be bound by the Enrollment Agreement.
- 5. If the Enrollment Agreement is cancelled the school will refund the student any money he/she paid, less a registration or administration fee not to exceed \$150.00, and less any deduction for equipment not returned in good condition, within 45 days after the notice of cancellation is received.





3000 W. Grantline Road Tracy, CA 95304 (209) 835-3550 www.adrians.edu

#### SCHOOL PERFORMANCE FACT SHEET CALENDAR YEARS 2022 & 2023

Barbering - 1500 hours

#### **On-Time Completion Rates (Graduation Rates)**

Includes data for the two calendar years prior to reporting

Calendar Year	Number of Students Who Began the Program	Students Available for Graduation	Number of On- Time Graduates	On-Time Completion Rate
2022	3	3	0	0%
2023	3	3	0	0%

Student's Initials: \_\_\_\_\_ Date: \_\_\_\_

Initial only after you have had sufficient time to read and understand the information.

#### Students Completing Within 150% of the Published Program Length

Calendar Year	Number of Students Who Began the Program	Students Available for Graduation	150% Graduates	150% Completion Rate
2022	3	3	2	66%
2023	3	3	2	67%

Student's Initials: \_\_\_\_\_ Date: \_\_\_\_

Initial only after you have had sufficient time to read and understand the information.

#### Job Placement Rates (Includes data for the two calendar years prior to reporting)

Calendar Year	Number of Students Who Began Program	Number of Graduates	Graduates Available for Employment	Graduates Employed in the Field	Placement Rate % Employed in the Field
2022	3	2	2	2	100%
2023	3	3	2	2	100%

You may obtain from the institution a list of the employment positions determined to be in the field for which a student received education and training. Please visit your Career Advisor for this information.

#### Gainfully Employed Categories (includes data for the two calendar years prior to reporting)

Calendar Year	Graduate Employed in the Field 20-29 Hours Per Week	Graduates Employed in the Field at Least 30 Hours Per Week	Total Graduates Employed in the Field
2022	0	2	2
2023	0	2	2

#### Part-Time vs. Full-Time Employment



3000 W. Grantline Road Tracy, CA 95304 (209) 835-3550 www.adrians.edu

#### Single Position vs. Concurrent Aggregated Position

Calendar Year	Graduate Employed in the Field in a Single Position	Graduates Employed in the Field in Concurrent Aggregated Positions	Total Graduates Employed in the Field
2022	1	0	2
2023	1	0	2

#### Self-Employed/Freelance Positions

Calendar Year	Graduates Employed who are Self-Employed or Working Freelance	Total Graduates Employed in the Field
2022	1	2
2023	1	2

#### Institutional Employment

Calendar Year	Graduates Employed in the Field who are Employed by the Institution, an Employer Owned by the Institution, or an Employer who Shares Ownership with the Institution	Total Graduates Employed in the Field
2022	0	2
2023	0	2

Student's Initials: \_\_\_\_\_ Date: \_\_\_\_\_

#### Initial only after you have had sufficient time to read and understand the information.

This program may result in freelance or self-employment.

- The work available to graduates of this program is usually for freelance or self-employment.
- This type of work may not be consistent.
- The period of employment can range from one day to weeks to several months.
- Hours worked in a day or week may be more or less than the traditional 8-hour work day or 40-hour work week.
- You can expect to spend unpaid time expanding your networks, advertising, promoting your services, or honing your skills.
- Once graduates begin to work freelance or are self-employed, they will be asked to provide documentation that they are employed as such so that they may be counted as placed for our job placement records.
- Students initialing this disclosure understand that either a majority or all of this school's graduates are employed in this manner and understand what comprises this work style.

#### Student's Initials: \_\_\_\_\_ Date: \_\_\_

Initial only after you have had sufficient time to read and understand the information.



## License Examination Passage Rates (includes data for the two calendar years prior to reporting)

Calendar Year	Number of Graduates in Calendar Year	Number of Graduates Taking Exam	Number Who Passed First Available Exam	Number Who Failed First Available Exam	Passage Rate
2022	2	1	1	0	100%
2023	2	2	2	0	100

Licensure examination passage data is not available from the state agency administering the examination. We are unable to collect data from 0 graduates.

Student's Initials: \_\_\_\_\_ Date: \_\_\_\_\_ Initial only after you have had sufficient time to read and understand the information.

#### Salary and Wage Information (includes data for the two calendar years prior to reporting)

#### Annual Salary and wages reported for graduates employed in the field.

Calendar Year	Graduates Available for Employment	Graduates in Field	0-5000	5001- 10000	10001- 15000	15001- 20000	20001- 25000	25001- 30000	Students Not Reporting Salary
2022	2	2	0	0	0	0	0	2	0
2023	2	2	0	0	0	2	0	0	0

A list of sources used to substantiate salary disclosures is available from the school. Please visit your Career Advisor for this information.

Student's Initials: \_\_\_\_\_ Date: \_\_\_

Initial only after you have had sufficient time to read and understand the information.

#### Cost of Educational Program

Total charges for the program for students completing on-time in 2022: \$19,481.61 Additional charges may be incurred in the program is not completed on-time.

Total charges for the program for students completing on-time in 2023: \$19,481.61 Additional charges may be incurred in the program is not completed on-time.

> Student's Initials: \_\_\_\_\_ Date: \_\_\_\_\_ Initial only after you have had sufficient time to read and understand the information.



## Federal Student Loan Debt

Current Year(s)	Most Recent Three Year Cohort Default Rate, As Reported by the United States Department of Education1	The Percentage of Enrolled Students in 2022 Receiving Federal Student Loans to Pay for this Program	The Average Amount of Federal Student Loan Debt of 2022 Graduates who Took Out Federal Student Loans at this Institution.	The Percentage of Graduates in 2022 who took out Federal Student Loans to pay for this program.
2022	0%	100%	\$7,815	100%
2023	0%	100%	\$6,252	100%

1 The percentage of students who defaulted on their federal student loans is called the Cohort Default Rate (CDR). It shows the percentage of this school's students who were more than 270 days (9 months) behind on their Federal Student Loans within three years of when the first payment was due. This is the most recent CDR reported by the U.S. Department of Education.

Student's Initials: \_\_\_\_\_ Date:

#### Initial only after you have had sufficient time to read and understand the information.

This fact sheet is filed with the Bureau for Private Postsecondary Education. Regardless of any information you may have relating to completion rates, placement rates, starting salaries, or license exam passage rates, this fact sheet contains the information as calculated pursuant to state law.

Any questions a student may have regarding this fact sheet that have not been satisfactorily answered by the institution may be directed to the Bureau for Private Postsecondary Education at 1747 N. Market Blvd Ste 225 Sacramento, CA 95834, www.bppe.ca.gov, toll-free telephone number (888) 370-7589, direct (916) 574-8900 or by fax (916) 263-1897.

Student Name – Print			
Student Signature	- 1	Date	2
School Official	$\rightarrow$	Date	



3000 W. Grantline Road Tracy, CA 95304 (209) 835-3550 www.adrians.edu


## **Definitions**

- "Number of Students Who Began the Program" means the number of students who began a program who were scheduled to complete the program within 100% of the published program length within the reporting calendar year and excludes all students who cancelled during the cancellation period.
- "Students Available for Graduation" is the number of students who began the program minus the number of students who have died, been incarcerated, or been called to active military duty.
- "Number of On-time Graduates" is the number of students who completed the program within 100% of the published program length within the reporting calendar year.
- "On-time Completion Rate" is the number of on-time graduates divided by the number of students available for graduation.
- "150% Graduates" is the number of students who completed the program within 150% of the program length (includes on-time graduates).
- "150% Completion Rate" is the number of students who completed the program in the reported calendar year within 150% of the published program length, including on-time graduates, divided by the number of students available for graduation.
- "Graduates Available for Employment" means the number of graduates minus the number of graduates unavailable for employment.
- "Graduates Unavailable for Employment" means the graduate who, after graduation, dies, become incarcerated, are called to active military duty, are international students that leave the United States or do not have a visa allowing employment in the United States, or are continuing their education in an accredited or bureau-approved postsecondary institution.
- "Graduates Employed in the Field" means graduates who beginning within six months after a student
  completes the applicable educational program are gainfully employed, whose employment has been reported,
  and for whom the institution has documented verification of employment. For occupations for which the state
  requires passing an examination, the six months period begins after the announcement of the examination
  results for the first examination available after a student completes an applicable educational program.
- "Placement Rate Employed in the Field" is calculated by dividing the number of graduates gainfully employed in the field by the number of graduates available for employment.
- "Number of Graduates Taking Exam" is the number of graduates who took the first available exam in the reported calendar year.
- First Available Exam Date" is the date for the first available exam after a student completed a program.



3000 W. Grantline Road Tracy, CA 95304 (209) 835-3550 www.adrians.edu

- "Passage Rate" is calculated by dividing the number of graduates who passed the exam by the number of graduates who took the reported licensing exam.
- "Number Who Passed First Available Exam" is the number of graduates who took and passed the first available licensing exam after completing the program.
- "Salary" is as reported by graduate or graduate's employer.
- "No Salary Information Reported" is the number of graduates for whom, after making reasonable attempts, the school was not able to obtain salary information.








# STUDENT'S RIGHT TO CANCEL

 You have the right to cancel your agreement for a program of instruction, without any penalty or obligations, through attendance at the first class session or the seventh calendar day after enrollment, whichever is later. After the end of the cancellation period, you also have the right to stop school at any time; and you have the right to receive a pro rata refund if you have completed 60 percent or less of the scheduled days in the current payment period in your program through the last day of attendance.

Cancellation of this agreement can occur up to:

Date

- 2. Cancellation may occur when the student provides a written notice of cancellation at the following address: North Adrian's Beauty College, 124 Floyd Ave., Modesto, CA 95350. This can be done by mail or by hand delivery.
- 3. The written notice of cancellation, if sent by mail, is effective when deposited in the mail properly addressed with proper postage.
- 4. The written notice of cancellation need not take any particular form and, however expressed, it is effective if it shows that the student no longer wishes to be bound by the Enrollment Agreement.
- 5. If the Enrollment Agreement is cancelled the school will refund the student any money he/she paid, less a registration or administration fee not to exceed \$150.00, and less any deduction for equipment not returned in good condition, within 45 days after the notice of cancellation is received.





Adrians Beauty College of Tracy 3000 W. Grantline Road Iracy, CA 95304 (209) 835-3550 www.adrians.edu

#### SCHOOL PERFORMANCE FACT SHEET CALENDAR YEARS 2022 & 2023

Esthetics - 600 hours

#### **On-Time Completion Rates (Graduation Rates)**

Includes data for the two calendar years prior to reporting

Calendar Year	Number of Students Who Began the Program	Students Available for Graduation	Number of On- Time Graduates	On-Time Completion Rate
2022	0	0	0	0%
2023	31	31	4	13%

Student's Initials: \_\_\_\_\_ Date: \_\_\_\_

Initial only after you have had sufficient time to read and understand the information.

#### Students Completing Within 150% of the Published Program Length

Calendar Year	Number of Students Who Began the Program	Students Available for Graduation	150% Graduates	150% Completion Rate
2022	0	0	0	0%
2023	31	31	29	94%

Student's Initials: \_\_\_\_\_ Date: \_\_\_\_

Initial only after you have had sufficient time to read and understand the information.

#### Job Placement Rates (Includes data for the two calendar years prior to reporting)

Calendar Year	Number of Students Who Began Program	Number of Graduates	Graduates Available for Employment	Graduates Employed in the Field	Placement Rate % Employed in the Field
2022	0	0	0	0	0%
2023	31	29	29	21	91%

You may obtain from the institution a list of the employment positions determined to be in the field for which a student received education and training. Please visit your Career Advisor for this information.

#### Gainfully Employed Categories (includes data for the two calendar years prior to reporting)

Calendar Year	Graduate Employed in the Field 20-29 Hours Per Week	Graduates Employed in the Field at Least 30 Hours Per Week	Total Graduates Employed in the Field
2022	0	0	0
2023	6	15	0

#### Part-Time vs. Full-Time Employment



3000 W. Grantline Road Tracy, CA 95304 (209) 835-3550 www.adrians.edu

#### Single Position vs. Concurrent Aggregated Position

Calendar Year	Graduate Employed in the Field in a Single Position	Graduates Employed in the Field in Concurrent Aggregated Positions	Total Graduates Employed in the Field
2022	0	0	0
2023	9	0	21

### Self-Employed/Freelance Positions

Calendar Year	Graduates Employed who are Self-Employed or Working Freelance	Total Graduates Employed in the Field
2022	0	0
2023	12	21

#### Institutional Employment

Calendar Year	Graduates Employed in the Field who are Employed by the Institution, an Employer Owned by the Institution, or an Employer who Shares Ownership with the Institution	Total Graduates Employed in the Field
2022	0	0
2023	0	21

Student's Initials: \_\_\_\_\_ Date: \_\_\_\_\_

#### Initial only after you have had sufficient time to read and understand the information.

This program may result in freelance or self-employment.

- The work available to graduates of this program is usually for freelance or self-employment.
- This type of work may not be consistent.
- The period of employment can range from one day to weeks to several months.
- Hours worked in a day or week may be more or less than the traditional 8-hour work day or 40-hour work week.
- You can expect to spend unpaid time expanding your networks, advertising, promoting your services, or honing your skills.
- Once graduates begin to work freelance or are self-employed, they will be asked to provide documentation that they are employed as such so that they may be counted as placed for our job placement records.
- Students initialing this disclosure understand that either a majority or all of this school's graduates are employed in this manner and understand what comprises this work style.

#### Student's Initials: \_\_\_\_\_ Date: \_\_\_

Initial only after you have had sufficient time to read and understand the information.



## License Examination Passage Rates (includes data for the two calendar years prior to reporting)

Calendar Year	Number of Graduates in Calendar Year	Number of Graduates Taking Exam	Number Who Passed First Available Exam	Number Who Failed First Available Exam	Passage Rate
2022	0	0	0	0	0%
2023	29	23	21	2	91%

Licensure examination passage data is not available from the state agency administering the examination. We are unable to collect data from 0 graduates.

Student's Initials: \_\_\_\_\_ Date: \_\_\_\_\_ Initial only after you have had sufficient time to read and understand the information.

#### Salary and Wage Information (includes data for the two calendar years prior to reporting)

#### Annual Salary and wages reported for graduates employed in the field.

Calendar Year	Graduates Available for Employment	Graduates in Field	0-5000	5001- 10000	10001- 15000	15001- 20000	20001- 25000	25001- 30000	Students Not Reporting Salary
2022	0	0	0	0	0	0	0	0	0
2023	0	0	0	2	5	5	3	6	0

A list of sources used to substantiate salary disclosures is available from the school. Please visit your Career Advisor for this information.

Student's Initials: \_\_\_\_\_ Date: \_\_\_

Initial only after you have had sufficient time to read and understand the information.

#### Cost of Educational Program

Total charges for the program for students completing on-time in 2022: \$10,338.50 Additional charges may be incurred in the program is not completed on-time.

Total charges for the program for students completing on-time in 2023: \$10,341.00 Additional charges may be incurred in the program is not completed on-time.

Student's Initials: \_\_\_\_\_ Date: \_\_\_\_\_ Initial only after you have had sufficient time to read and understand the information.



## Federal Student Loan Debt

Current Year(s)	Most Recent Three Year Cohort Default Rate, As Reported by the United States Department of Education1	The Percentage of Enrolled Students in 2022 Receiving Federal Student Loans to Pay for this Program	The Average Amount of Federal Student Loan Debt of 2022 Graduates who Took Out Federal Student Loans at this Institution.	The Percentage of Graduates in 2022 who took out Federal Student Loans to pay for this program.
2022	0%	0%	\$7,815	0%
2023	0%	79%	\$6,252	79%

1 The percentage of students who defaulted on their federal student loans is called the Cohort Default Rate (CDR). It shows the percentage of this school's students who were more than 270 days (9 months) behind on their Federal Student Loans within three years of when the first payment was due. This is the most recent CDR reported by the U.S. Department of Education.

Student's Initials: \_\_\_\_\_ Date:

#### Initial only after you have had sufficient time to read and understand the information.

This fact sheet is filed with the Bureau for Private Postsecondary Education. Regardless of any information you may have relating to completion rates, placement rates, starting salaries, or license exam passage rates, this fact sheet contains the information as calculated pursuant to state law.

Any questions a student may have regarding this fact sheet that have not been satisfactorily answered by the institution may be directed to the Bureau for Private Postsecondary Education at 1747 N. Market Blvd Ste 225 Sacramento, CA 95834, www.bppe.ca.gov, toll-free telephone number (888) 370-7589, direct (916) 574-8900 or by fax (916) 263-1897.

Student Name – Print			
Student Signature		Date	2
School Official	$\rightarrow$	Date	



3000 W. Grantline Road Tracy, CA 95304 (209) 835-3550 www.adrians.edu

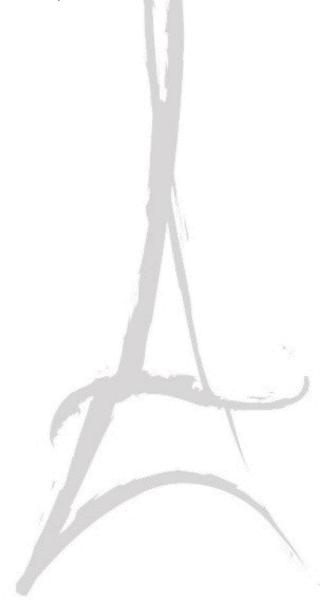
# **Definitions**

- "Number of Students Who Began the Program" means the number of students who began a program who were scheduled to complete the program within 100% of the published program length within the reporting calendar year and excludes all students who cancelled during the cancellation period.
- "Students Available for Graduation" is the number of students who began the program minus the number of students who have died, been incarcerated, or been called to active military duty.
- "Number of On-time Graduates" is the number of students who completed the program within 100% of the published program length within the reporting calendar year.
- "On-time Completion Rate" is the number of on-time graduates divided by the number of students available for graduation.
- "150% Graduates" is the number of students who completed the program within 150% of the program length (includes on-time graduates).
- "150% Completion Rate" is the number of students who completed the program in the reported calendar year within 150% of the published program length, including on-time graduates, divided by the number of students available for graduation.
- "Graduates Available for Employment" means the number of graduates minus the number of graduates unavailable for employment.
- "Graduates Unavailable for Employment" means the graduate who, after graduation, dies, become incarcerated, are called to active military duty, are international students that leave the United States or do not have a visa allowing employment in the United States, or are continuing their education in an accredited or bureau-approved postsecondary institution.
- "Graduates Employed in the Field" means graduates who beginning within six months after a student
  completes the applicable educational program are gainfully employed, whose employment has been reported,
  and for whom the institution has documented verification of employment. For occupations for which the state
  requires passing an examination, the six months period begins after the announcement of the examination
  results for the first examination available after a student completes an applicable educational program.
- "Placement Rate Employed in the Field" is calculated by dividing the number of graduates gainfully employed in the field by the number of graduates available for employment.
- "Number of Graduates Taking Exam" is the number of graduates who took the first available exam in the reported calendar year.
- First Available Exam Date" is the date for the first available exam after a student completed a program.



3000 W. Grantline Road Tracy, CA 95304 (209) 835-3550 www.adrians.edu

- "Passage Rate" is calculated by dividing the number of graduates who passed the exam by the number of graduates who took the reported licensing exam.
- "Number Who Passed First Available Exam" is the number of graduates who took and passed the first available licensing exam after completing the program.
- "Salary" is as reported by graduate or graduate's employer.
- "No Salary Information Reported" is the number of graduates for whom, after making reasonable attempts, the school was not able to obtain salary information.








# STUDENT'S RIGHT TO CANCEL

 You have the right to cancel your agreement for a program of instruction, without any penalty or obligations, through attendance at the first class session or the seventh calendar day after enrollment, whichever is later. After the end of the cancellation period, you also have the right to stop school at any time; and you have the right to receive a pro rata refund if you have completed 60 percent or less of the scheduled days in the current payment period in your program through the last day of attendance.

Cancellation of this agreement can occur up to:

Date

- 2. Cancellation may occur when the student provides a written notice of cancellation at the following address: North Adrian's Beauty College, 124 Floyd Ave., Modesto, CA 95350. This can be done by mail or by hand delivery.
- 3. The written notice of cancellation, if sent by mail, is effective when deposited in the mail properly addressed with proper postage.
- 4. The written notice of cancellation need not take any particular form and, however expressed, it is effective if it shows that the student no longer wishes to be bound by the Enrollment Agreement.
- 5. If the Enrollment Agreement is cancelled the school will refund the student any money he/she paid, less a registration or administration fee not to exceed \$150.00, and less any deduction for equipment not returned in good condition, within 45 days after the notice of cancellation is received.





3000 W. Grantline Road Tracy, CA 95304 (209) 835-3550 www.adrians.edu

#### SCHOOL PERFORMANCE FACT SHEET CALENDAR YEARS 2022 & 2023

Manicuring – 400 hours

#### **On-Time Completion Rates (Graduation Rates)**

Includes data for the two calendar years prior to reporting

Calendar Year	Number of Students Who Began the Program	Students Available for Graduation	Number of On- Time Graduates	On-Time Completion Rate
2022	0	0	0	0%
2023	0	0	0	0%

Student's Initials: \_\_\_\_\_ Date: \_\_\_\_

Initial only after you have had sufficient time to read and understand the information.

#### Students Completing Within 150% of the Published Program Length

Calendar Year	Number of Students Who Began the Program	Students Available for Graduation	150% Graduates	150% Completion Rate
2022	0	0	0	0%
2023	0	0	0	0%

Student's Initials: \_\_\_\_\_ Date: \_\_\_\_

Initial only after you have had sufficient time to read and understand the information.

#### Job Placement Rates (Includes data for the two calendar years prior to reporting)

Calendar Year	Number of Students Who Began Program	Number of Graduates	Graduates Available for Employment	Graduates Employed in the Field	Placement Rate % Employed in the Field
2022	0	0	0	0	0%
2023	0	0	0	0	0%

You may obtain from the institution a list of the employment positions determined to be in the field for which a student received education and training. Please visit your Career Advisor for this information.

#### Gainfully Employed Categories (includes data for the two calendar years prior to reporting)

Calendar Year	Graduate Employed in the Field 20-29 Hours Per Week	Graduates Employed in the Field at Least 30 Hours Per Week	Total Graduates Employed in the Field
2022	0	0	0
2023	0	0	0

#### Part-Time vs. Full-Time Employment



3000 W. Grantline Road Tracy, CA 95304 (209) 835-3550 www.adrians.edu

#### Single Position vs. Concurrent Aggregated Position

Calendar Year	Graduate Employed in the Field in a Single Position	Graduates Employed in the Field in Concurrent Aggregated Positions	Total Graduates Employed in the Field
2022	0	0	0
2023	0	0	0

### Self-Employed/Freelance Positions

Calendar Year	Graduates Employed who are Self-Employed or Working Freelance	Total Graduates Employed in the Field
2022	0	0
2023	0	0

#### Institutional Employment

Calendar Year	Graduates Employed in the Field who are Employed by the Institution, an Employer Owned by the Institution, or an Employer who Shares Ownership with the Institution	Total Graduates Employed in the Field
2022	0	0
2023	0	0

Student's Initials: \_\_\_\_\_ Date: \_\_\_\_\_

#### Initial only after you have had sufficient time to read and understand the information.

This program may result in freelance or self-employment.

- The work available to graduates of this program is usually for freelance or self-employment.
- This type of work may not be consistent.
- The period of employment can range from one day to weeks to several months.
- Hours worked in a day or week may be more or less than the traditional 8-hour work day or 40-hour work week.
- You can expect to spend unpaid time expanding your networks, advertising, promoting your services, or honing your skills.
- Once graduates begin to work freelance or are self-employed, they will be asked to provide documentation that they are employed as such so that they may be counted as placed for our job placement records.
- Students initialing this disclosure understand that either a majority or all of this school's graduates are employed in this manner and understand what comprises this work style.

#### Student's Initials: \_\_\_\_\_ Date: \_\_\_

Initial only after you have had sufficient time to read and understand the information.



## License Examination Passage Rates (includes data for the two calendar years prior to reporting)

Calendar Year	Number of Graduates in Calendar Year	Number of Graduates Taking Exam	Number Who Passed First Available Exam	Number Who Failed First Available Exam	Passage Rate
2022	0	0	0	0	0%
2023	0	0	0	0	0%

Licensure examination passage data is not available from the state agency administering the examination. We are unable to collect data from 0 graduates.

Student's Initials: \_\_\_\_\_ Date: \_\_\_\_\_ Initial only after you have had sufficient time to read and understand the information.

#### Salary and Wage Information (includes data for the two calendar years prior to reporting)

#### Annual Salary and wages reported for graduates employed in the field.

Calendar Year	Graduates Available for Employment	Graduates in Field	0-5000	5001- 10000	10001- 15000	15001- 20000	20001- 25000	25001- 30000	Students Not Reporting Salary
2022	0	0	0	0	0	0	0	0	0
2023	0	0	0	0	0	0	0	0	0

A list of sources used to substantiate salary disclosures is available from the school. Please visit your Career Advisor for this information.

Student's Initials: \_\_\_\_\_ Date: \_\_\_

Initial only after you have had sufficient time to read and understand the information.

#### Cost of Educational Program

Total charges for the program for students completing on-time in 2022: \$5,902.24 Additional charges may be incurred in the program is not completed on-time.

Total charges for the program for students completing on-time in 2023: \$5,902.24 Additional charges may be incurred in the program is not completed on-time.

> Student's Initials: \_\_\_\_\_ Date: \_\_\_\_\_ Initial only after you have had sufficient time to read and understand the information.



## Federal Student Loan Debt

Current Year(s)	Most Recent Three Year Cohort Default Rate, As Reported by the United States Department of Education1	The Percentage of Enrolled Students in 2021 Receiving Federal Student Loans to Pay for this Program	The Average Amount of Federal Student Loan Debt of 2021 Graduates who Took Out Federal Student Loans at this Institution.	The Percentage of Graduates in 2021 who took out Federal Student Loans to pay for this program.
2022	0%	0%	\$5,567	0%
2023	0%	0%	\$6,252	0%

1 The percentage of students who defaulted on their federal student loans is called the Cohort Default Rate (CDR). It shows the percentage of this school's students who were more than 270 days (9 months) behind on their Federal Student Loans within three years of when the first payment was due. This is the most recent CDR reported by the U.S. Department of Education.

Student's Initials: \_\_\_\_\_ Date:

#### Initial only after you have had sufficient time to read and understand the information.

This fact sheet is filed with the Bureau for Private Postsecondary Education. Regardless of any information you may have relating to completion rates, placement rates, starting salaries, or license exam passage rates, this fact sheet contains the information as calculated pursuant to state law.

Any questions a student may have regarding this fact sheet that have not been satisfactorily answered by the institution may be directed to the Bureau for Private Postsecondary Education at 1747 N. Market Blvd Ste 225 Sacramento, CA 95834, www.bppe.ca.gov, toll-free telephone number (888) 370-7589, direct (916) 574-8900 or by fax (916) 263-1897.

Student Name – Print			
Student Signature		Date	2
School Official	$\rightarrow$	Date	



3000 W. Grantline Road Tracy, CA 95304 (209) 835-3550 www.adrians.edu


# **Definitions**

- "Number of Students Who Began the Program" means the number of students who began a program who were scheduled to complete the program within 100% of the published program length within the reporting calendar year and excludes all students who cancelled during the cancellation period.
- "Students Available for Graduation" is the number of students who began the program minus the number of students who have died, been incarcerated, or been called to active military duty.
- "Number of On-time Graduates" is the number of students who completed the program within 100% of the published program length within the reporting calendar year.
- "On-time Completion Rate" is the number of on-time graduates divided by the number of students available for graduation.
- "150% Graduates" is the number of students who completed the program within 150% of the program length (includes on-time graduates).
- "150% Completion Rate" is the number of students who completed the program in the reported calendar year within 150% of the published program length, including on-time graduates, divided by the number of students available for graduation.
- "Graduates Available for Employment" means the number of graduates minus the number of graduates unavailable for employment.
- "Graduates Unavailable for Employment" means the graduate who, after graduation, dies, become incarcerated, are called to active military duty, are international students that leave the United States or do not have a visa allowing employment in the United States, or are continuing their education in an accredited or bureau-approved postsecondary institution.
- "Graduates Employed in the Field" means graduates who beginning within six months after a student
  completes the applicable educational program are gainfully employed, whose employment has been reported,
  and for whom the institution has documented verification of employment. For occupations for which the state
  requires passing an examination, the six months period begins after the announcement of the examination
  results for the first examination available after a student completes an applicable educational program.
- "Placement Rate Employed in the Field" is calculated by dividing the number of graduates gainfully employed in the field by the number of graduates available for employment.
- "Number of Graduates Taking Exam" is the number of graduates who took the first available exam in the reported calendar year.
- First Available Exam Date" is the date for the first available exam after a student completed a program.



3000 W. Grantline Road Tracy, CA 95304 (209) 835-3550 www.adrians.edu

- "Passage Rate" is calculated by dividing the number of graduates who passed the exam by the number of graduates who took the reported licensing exam.
- "Number Who Passed First Available Exam" is the number of graduates who took and passed the first available licensing exam after completing the program.
- "Salary" is as reported by graduate or graduate's employer.
- "No Salary Information Reported" is the number of graduates for whom, after making reasonable attempts, the school was not able to obtain salary information.








# STUDENT'S RIGHT TO CANCEL

 You have the right to cancel your agreement for a program of instruction, without any penalty or obligations, through attendance at the first class session or the seventh calendar day after enrollment, whichever is later. After the end of the cancellation period, you also have the right to stop school at any time; and you have the right to receive a pro rata refund if you have completed 60 percent or less of the scheduled days in the current payment period in your program through the last day of attendance.

Cancellation of this agreement can occur up to:

Date

- 2. Cancellation may occur when the student provides a written notice of cancellation at the following address: North Adrian's Beauty College, 124 Floyd Ave., Modesto, CA 95350. This can be done by mail or by hand delivery.
- 3. The written notice of cancellation, if sent by mail, is effective when deposited in the mail properly addressed with proper postage.
- 4. The written notice of cancellation need not take any particular form and, however expressed, it is effective if it shows that the student no longer wishes to be bound by the Enrollment Agreement.
- 5. If the Enrollment Agreement is cancelled the school will refund the student any money he/she paid, less a registration or administration fee not to exceed \$150.00, and less any deduction for equipment not returned in good condition, within 45 days after the notice of cancellation is received.





3000 W. Grantline Road Iracy, CA 95304 (209) 835-3550 www.adrians.edu

## SCHOOL PERFORMANCE FACT SHEET CALENDAR YEARS 2022 & 2023

Cosmetology - 1000 hours

This program is new. Therefore, the number of students who graduate, the number of students who are placed, or the starting salary you can earn after finishing the educational program are unknown at this time. Information regarding general salary and placement statistics may be available from government sources or from the institution, but is not equivalent to actual performance data. This program began on 07/01/2024. As of 12/01/2027, two full years of data for this program will be available.

## On-Time Completion Rates (Graduation Rates)

Includes data for the two calendar years prior to reporting

Calendar Year	Number of Students Who Began the Program	Students Available for Graduation	Number of On- Time Graduates	On-Time Completion Rate
2022	0	0	0	0%
2023	0	0	0	0%

Student's Initials: \_\_\_\_\_ Date: \_

Initial only after you have had sufficient time to read and understand the information.

## Job Placement Rates (Includes data for the two calendar years prior to reporting)

Calendar Year	Number of Students Who Began Program	Number of Graduates	Graduates Available for Employment	Graduates Employed in the Field	Placement Rate % Employed in the Field
2022	0	0	0	0	0%
2023	0	0	0	0	0%

You may obtain from the institution a list of the employment positions determined to be in the field for which a student received education and training. Please visit your Career Advisor for this information.

#### Gainfully Employed Categories (includes data for the two calendar years prior to reporting)

#### Part-Time vs. Full-Time Employment

Calendar Year	Graduate Employed in the Field 20-29 Hours Per Week	Graduates Employed in the Field at Least 30 Hours Per Week	Total Graduates Employed in the Field
2022	0	0	0
2023	0	0	0



3000 W. Grantline Road Tracy, CA 95304 (209) 835-3550 www.adrians.edu

### Single Position vs. Concurrent Aggregated Position

Calendar Year	Graduate Employed in the Field in a Single Position	Graduates Employed in the Field in Concurrent Aggregated Positions	Total Graduates Employed in the Field
2022	0	0	0
2023	0	0	0

## Self-Employed/Freelance Positions

Calendar Year	Graduates Employed who are Self-Employed or Working Freelance	Total Graduates Employed in the Field
2022	0	0
2023	0	0

#### Institutional Employment

Calendar Year	Graduates Employed in the Field who are Employed by the Institution, an Employer Owned by the Institution, or an Employer who Shares Ownership with the Institution	Total Graduates Employed in the Field
2022	0	0
2023	0	0

Student's Initials: \_\_\_\_\_ Date: \_\_\_\_

Initial only after you have had sufficient time to read and understand the information.

This program may result in freelance or self-employment.

- The work available to graduates of this program is usually for freelance or self-employment.
- This type of work may not be consistent.
- The period of employment can range from one day to weeks to several months.
- Hours worked in a day or week may be more or less than the traditional 8-hour work day or 40-hour work week.
- You can expect to spend unpaid time expanding your networks, advertising, promoting your services, or honing your skills.
- Once graduates begin to work freelance or are self-employed, they will be asked to provide documentation that they are employed as such so that they may be counted as placed for our job placement records.
- Students initialing this disclosure understand that either a majority or all of this school's graduates are employed in this manner and understand what comprises this work style.

Student's Initials: \_\_\_\_\_ Date: \_

Initial only after you have had sufficient time to read and understand the information.



### License Examination Passage Rates (includes data for the two calendar years prior to reporting)

Calendar Year	Number of Graduates in Calendar Year	Number of Graduates Taking Exam	Number Who Passed First Available Exam	Number Who Failed First Available Exam	Passage Rate
2022	0	0	0	0	0%
2023	0	0	0	0	0%

Licensure examination passage data is not available from the state agency administering the examination. We are unable to collect data from 0 graduates.

Student's Initials: \_\_\_\_\_ Date: \_\_\_\_\_ Initial only after you have had sufficient time to read and understand the information.

### Salary and Wage Information (includes data for the two calendar years prior to reporting)

#### Annual Salary and wages reported for graduates employed in the field.

Calendar Year	Graduates Available for Employment	Graduates in Field	0-5000	5001- 10000	10001- 15000	15001- 20000	20001- 25000	25001- 30000	Students Not Reporting Salary
2022	0	0	0	0	0	0	0	0	0
2023	0	0	0	0	0	0	0	0	0

A list of sources used to substantiate salary disclosures is available from the school. Please visit your Career Advisor for this information.

Student's Initials: \_\_\_\_\_ Date: \_\_\_

Initial only after you have had sufficient time to read and understand the information.

### Cost of Educational Program

Total charges for the program for students completing on-time in 2022: \$0.00. Additional charges may be incurred in the program is not completed on-time.

Total charges for the program for students completing on-time in 2023: \$0.00. Additional charges may be incurred in the program is not completed on-time.

Student's Initials: \_\_\_\_\_ Date: \_\_\_\_\_ Initial only after you have had sufficient time to read and understand the information.



### Federal Student Loan Debt

Current Year(s)	Most Recent Three Year Cohort Default Rate, As Reported by the United States Department of Education1	The Percentage of Enrolled Students in 2022 Receiving Federal Student Loans to Pay for this Program	The Average Amount of Federal Student Loan Debt of 2022 Graduates who Took Out Federal Student Loans at this Institution.	The Percentage of Graduates in 2022 who took out Federal Student Loans to pay for this program.
2022	0%	0%	\$7,815	0%
2023	0%	0%	\$6,252	0%

1 The percentage of students who defaulted on their federal student loans is called the Cohort Default Rate (CDR). It shows the percentage of this school's students who were more than 270 days (9 months) behind on their Federal Student Loans within three years of when the first payment was due. This is the most recent CDR reported by the U.S. Department of Education.

Student's Initials: \_\_\_\_\_ Date:

### Initial only after you have had sufficient time to read and understand the information.

This fact sheet is filed with the Bureau for Private Postsecondary Education. Regardless of any information you may have relating to completion rates, placement rates, starting salaries, or license exam passage rates, this fact sheet contains the information as calculated pursuant to state law.

Any questions a student may have regarding this fact sheet that have not been satisfactorily answered by the institution may be directed to the Bureau for Private Postsecondary Education at 1747 N. Market Blvd Ste 225 Sacramento, CA 95834, www.bppe.ca.gov, toll-free telephone number (888) 370-7589, direct (916) 574-8900 or by fax (916) 263-1897.

Student Name – Print			
Student Signature		Date	2
School Official	$\rightarrow$	Date	



This program is new. Therefore, the number of students who graduate, the number of students who are placed, or the starting salary you can earn after finishing the educational program are unknown at this time. Information regarding general salary and placement statistics may be available from government sources or from the institution, but is not equivalent to actual performance data. This program began on 07/01/2024. As of 12/01/2027, two full years of data for this program will be available.


### **Definitions**

- "Number of Students Who Began the Program" means the number of students who began a program who were scheduled to complete the program within 100% of the published program length within the reporting calendar year and excludes all students who cancelled during the cancellation period.
- "Students Available for Graduation" is the number of students who began the program minus the number of students who have died, been incarcerated, or been called to active military duty.
- "Number of On-time Graduates" is the number of students who completed the program within 100% of the published program length within the reporting calendar year.
- "On-time Completion Rate" is the number of on-time graduates divided by the number of students available for graduation.
- "150% Graduates" is the number of students who completed the program within 150% of the program length (includes on-time graduates).
- "150% Completion Rate" is the number of students who completed the program in the reported calendar year within 150% of the published program length, including on-time graduates, divided by the number of students available for graduation.
- "Graduates Available for Employment" means the number of graduates minus the number of graduates unavailable for employment.
- "Graduates Unavailable for Employment" means the graduate who, after graduation, dies, become
  incarcerated, are called to active military duty, are international students that leave the United States or do not
  have a visa allowing employment in the United States, or are continuing their education in an accredited or
  bureau-approved postsecondary institution.
- "Graduates Employed in the Field" means graduates who beginning within six months after a student
  completes the applicable educational program are gainfully employed, whose employment has been reported,
  and for whom the institution has documented verification of employment. For occupations for which the state
  requires passing an examination, the six months period begins after the announcement of the examination
  results for the first examination available after a student completes an applicable educational program.
- "Placement Rate Employed in the Field" is calculated by dividing the number of graduates gainfully employed in the field by the number of graduates available for employment.



3000 W. Grantline Road Tracy, CA 95304 (209) 835-3550 www.adrians.edu

- "Number of Graduates Taking Exam" is the number of graduates who took the first available exam in the reported calendar year.
- First Available Exam Date" is the date for the first available exam after a student completed a program.
- "Passage Rate" is calculated by dividing the number of graduates who passed the exam by the number of graduates who took the reported licensing exam.
- "Number Who Passed First Available Exam" is the number of graduates who took and passed the first available licensing exam after completing the program.
- "Salary" is as reported by graduate or graduate's employer.
- "No Salary Information Reported" is the number of graduates for whom, after making reasonable attempts, the school was not able to obtain salary information.








# STUDENT'S RIGHT TO CANCEL

 You have the right to cancel your agreement for a program of instruction, without any penalty or obligations, through attendance at the first class session or the seventh calendar day after enrollment, whichever is later. After the end of the cancellation period, you also have the right to stop school at any time; and you have the right to receive a pro rata refund if you have completed 60 percent or less of the scheduled days in the current payment period in your program through the last day of attendance.

Cancellation of this agreement can occur up to:

Date

- 2. Cancellation may occur when the student provides a written notice of cancellation at the following address: North Adrian's Beauty College, 124 Floyd Ave., Modesto, CA 95350. This can be done by mail or by hand delivery.
- 3. The written notice of cancellation, if sent by mail, is effective when deposited in the mail properly addressed with proper postage.
- 4. The written notice of cancellation need not take any particular form and, however expressed, it is effective if it shows that the student no longer wishes to be bound by the Enrollment Agreement.
- 5. If the Enrollment Agreement is cancelled the school will refund the student any money he/she paid, less a registration or administration fee not to exceed \$150.00, and less any deduction for equipment not returned in good condition, within 45 days after the notice of cancellation is received.





3000 W. Grantline Road Iracy, CA 95304 (209) 835-3550 www.adrians.edu

### SCHOOL PERFORMANCE FACT SHEET CALENDAR YEARS 2022 & 2023

Barbering - 1000 hours

This program is new. Therefore, the number of students who graduate, the number of students who are placed, or the starting salary you can earn after finishing the educational program are unknown at this time. Information regarding general salary and placement statistics may be available from government sources or from the institution, but is not equivalent to actual performance data. This program began on 07/01/2024. As of 12/01/2027, two full years of data for this program will be available.

### On-Time Completion Rates (Graduation Rates)

Includes data for the two calendar years prior to reporting

Calendar Number of Students Year Who Began the Program		Students Available for Graduation	Number of On- Time Graduates	On-Time Completion Rate	
2022	0	0	0	0%	
2023	0	0	0	0%	

Student's Initials: \_\_\_\_\_ Date: \_

Initial only after you have had sufficient time to read and understand the information.

## Job Placement Rates (Includes data for the two calendar years prior to reporting)

Calendar Year		Number of Students Who Began Program	Number of Graduates	Graduates Available for Employment	Graduates Employed in the Field	Placement Rate % Employed in the Field
	2022	0	0	0	0	0%
	2023	0	0	0	0	0%

You may obtain from the institution a list of the employment positions determined to be in the field for which a student received education and training. Please visit your Career Advisor for this information.

## Gainfully Employed Categories (includes data for the two calendar years prior to reporting)

## Part-Time vs. Full-Time Employment

Calendar Year	Graduate Employed in the Field 20-29 Hours Per Week	Graduates Employed in the Field at Least 30 Hours Per Week	Total Graduates Employed in the Field
2022	0	0	0
2023	0	0	0



3000 W. Grantline Road Tracy, CA 95304 (209) 835-3550 www.adrians.edu

### Single Position vs. Concurrent Aggregated Position

Calendar Year	Graduate Employed in the Field in a Single Position	Graduates Employed in the Field in Concurrent Aggregated Positions	Total Graduates Employed in the Field
2022	0	0	0
2023	0	0	0

### Self-Employed/Freelance Positions

Calendar Year	Graduates Employed who are Self-Employed or Working Freelance	Total Graduates Employed in the Field
2022	0	0
2023	0	0

### Institutional Employment

Calendar Year	Graduates Employed in the Field who are Employed by the Institution, an Employer Owned by the Institution, or an Employer who Shares Ownership with the Institution	Total Graduates Employed in the Field
2022	0	0
2023	0	0

Student's Initials: \_\_\_\_\_ Date: \_\_\_\_

Initial only after you have had sufficient time to read and understand the information.

This program may result in freelance or self-employment.

- The work available to graduates of this program is usually for freelance or self-employment.
- This type of work may not be consistent.
- The period of employment can range from one day to weeks to several months.
- Hours worked in a day or week may be more or less than the traditional 8-hour work day or 40-hour work week.
- You can expect to spend unpaid time expanding your networks, advertising, promoting your services, or honing your skills.
- Once graduates begin to work freelance or are self-employed, they will be asked to provide documentation that they are employed as such so that they may be counted as placed for our job placement records.
- Students initialing this disclosure understand that either a majority or all of this school's graduates are employed in this manner and understand what comprises this work style.

Student's Initials: \_\_\_\_\_ Date: \_

Initial only after you have had sufficient time to read and understand the information.



### License Examination Passage Rates (includes data for the two calendar years prior to reporting)

Calendar Year	Number of Graduates in Calendar Year	Number of Graduates Taking Exam	Number Who Passed First Available Exam	Number Who Failed First Available Exam	Passage Rate
2022	0	0	0	0	0%
2023	0	0	0	0	0%

Licensure examination passage data is not available from the state agency administering the examination. We are unable to collect data from 0 graduates.

Student's Initials: \_\_\_\_\_ Date: \_\_\_\_\_ Initial only after you have had sufficient time to read and understand the information.

### Salary and Wage Information (includes data for the two calendar years prior to reporting)

#### Annual Salary and wages reported for graduates employed in the field.

Calendar Year	Graduates Available for Employment	Graduates in Field	0-5000	5001- 10000	10001- 15000	15001- 20000	20001- 25000	25001- 30000	Students Not Reporting Salary
2022	0	0	0	0	0	0	0	0	0
2023	0	0	0	0	0	0	0	0	0

A list of sources used to substantiate salary disclosures is available from the school. Please visit your Career Advisor for this information.

Student's Initials: \_\_\_\_\_ Date: \_\_\_

Initial only after you have had sufficient time to read and understand the information.

### Cost of Educational Program

Total charges for the program for students completing on-time in 2022: \$0.00. Additional charges may be incurred in the program is not completed on-time.

Total charges for the program for students completing on-time in 2023: \$0.00. Additional charges may be incurred in the program is not completed on-time.

Student's Initials: \_\_\_\_\_ Date: \_\_\_\_\_ Initial only after you have had sufficient time to read and understand the information.



### Federal Student Loan Debt

Current Year(s)	Most Recent Three Year Cohort Default Rate, As Reported by the United States Department of Education1	The Percentage of Enrolled Students in 2022 Receiving Federal Student Loans to Pay for this Program	The Average Amount of Federal Student Loan Debt of 2022 Graduates who Took Out Federal Student Loans at this Institution.	The Percentage of Graduates in 2022 who took out Federal Student Loans to pay for this program.
2022	0%	0%	\$7,815	0%
2023	0%	0%	\$5,311	0\$

1 The percentage of students who defaulted on their federal student loans is called the Cohort Default Rate (CDR). It shows the percentage of this school's students who were more than 270 days (9 months) behind on their Federal Student Loans within three years of when the first payment was due. This is the most recent CDR reported by the U.S. Department of Education.

Student's Initials: \_\_\_\_\_ Date:

### Initial only after you have had sufficient time to read and understand the information.

This fact sheet is filed with the Bureau for Private Postsecondary Education. Regardless of any information you may have relating to completion rates, placement rates, starting salaries, or license exam passage rates, this fact sheet contains the information as calculated pursuant to state law.

Any questions a student may have regarding this fact sheet that have not been satisfactorily answered by the institution may be directed to the Bureau for Private Postsecondary Education at 1747 N. Market Blvd Ste 225 Sacramento, CA 95834, www.bppe.ca.gov, toll-free telephone number (888) 370-7589, direct (916) 574-8900 or by fax (916) 263-1897.

Student Name – Print			
Student Signature		Date	2
School Official	$\rightarrow$	Date	



This program is new. Therefore, the number of students who graduate, the number of students who are placed, or the starting salary you can earn after finishing the educational program are unknown at this time. Information regarding general salary and placement statistics may be available from government sources or from the institution, but is not equivalent to actual performance data. This program began on 07/01/2024. As of 12/01/2027, two full years of data for this program will be available.


### **Definitions**

- "Number of Students Who Began the Program" means the number of students who began a program who were scheduled to complete the program within 100% of the published program length within the reporting calendar year and excludes all students who cancelled during the cancellation period.
- "Students Available for Graduation" is the number of students who began the program minus the number of students who have died, been incarcerated, or been called to active military duty.
- "Number of On-time Graduates" is the number of students who completed the program within 100% of the published program length within the reporting calendar year.
- "On-time Completion Rate" is the number of on-time graduates divided by the number of students available for graduation.
- "150% Graduates" is the number of students who completed the program within 150% of the program length (includes on-time graduates).
- "150% Completion Rate" is the number of students who completed the program in the reported calendar year within 150% of the published program length, including on-time graduates, divided by the number of students available for graduation.
- "Graduates Available for Employment" means the number of graduates minus the number of graduates unavailable for employment.
- "Graduates Unavailable for Employment" means the graduate who, after graduation, dies, become
  incarcerated, are called to active military duty, are international students that leave the United States or do not
  have a visa allowing employment in the United States, or are continuing their education in an accredited or
  bureau-approved postsecondary institution.
- "Graduates Employed in the Field" means graduates who beginning within six months after a student
  completes the applicable educational program are gainfully employed, whose employment has been reported,
  and for whom the institution has documented verification of employment. For occupations for which the state
  requires passing an examination, the six months period begins after the announcement of the examination
  results for the first examination available after a student completes an applicable educational program.
- "Placement Rate Employed in the Field" is calculated by dividing the number of graduates gainfully employed in the field by the number of graduates available for employment.



3000 W. Grantline Road Tracy, CA 95304 (209) 835-3550 www.adrians.edu

- "Number of Graduates Taking Exam" is the number of graduates who took the first available exam in the reported calendar year.
- First Available Exam Date" is the date for the first available exam after a student completed a program.
- "Passage Rate" is calculated by dividing the number of graduates who passed the exam by the number of graduates who took the reported licensing exam.
- "Number Who Passed First Available Exam" is the number of graduates who took and passed the first available licensing exam after completing the program.
- "Salary" is as reported by graduate or graduate's employer.
- "No Salary Information Reported" is the number of graduates for whom, after making reasonable attempts, the school was not able to obtain salary information.







# STUDENT'S RIGHT TO CANCEL

 You have the right to cancel your agreement for a program of instruction, without any penalty or obligations, through attendance at the first class session or the seventh calendar day after enrollment, whichever is later. After the end of the cancellation period, you also have the right to stop school at any time; and you have the right to receive a pro rata refund if you have completed 60 percent or less of the scheduled days in the current payment period in your program through the last day of attendance.

Cancellation of this agreement can occur up to:

Date

- 2. Cancellation may occur when the student provides a written notice of cancellation at the following address: North Adrian's Beauty College, 124 Floyd Ave., Modesto, CA 95350. This can be done by mail or by hand delivery.
- 3. The written notice of cancellation, if sent by mail, is effective when deposited in the mail properly addressed with proper postage.
- 4. The written notice of cancellation need not take any particular form and, however expressed, it is effective if it shows that the student no longer wishes to be bound by the Enrollment Agreement.
- 5. If the Enrollment Agreement is cancelled the school will refund the student any money he/she paid, less a registration or administration fee not to exceed \$150.00, and less any deduction for equipment not returned in good condition, within 45 days after the notice of cancellation is received.

